



HEADQUARTERS













OCEANSOUTH AUSTRALIA

1-3 Urban Street, Braeside, Victoria 3195, Tel: +61 3 9580 0015 Fax: +61 3 9580 7844 sales@oceansouth.com.au

OCEANSOUTH NEW ZEALAND LTD

60 Hillside Road, Wairau Valley, Auckland 0627, Tel: +64 9 5513054 Fax: +64 9 5513053 sales@oceansouth.co.nz

OCEANSOUTH USA INC

3081 W McNab Road Pompano Beach, Florida 33069 Tel: +1 954 575 8444 Fax: +1 954 575 8899 sales@oceansouth.us

OCEANSOUTH EUROPE GmbH

Zeppelinstraße 9 28844 Weyhe, Germany Tel: +49-(0)4404-20 900 30 sales@oceansouth.de

OCEANSOUTH JIANGSU CO. LTD.

Creative Industrial Park, Taixing, Jiangsu China

OCEANSOUTH CHINA CO. LTD.

938 Nanfeng Road, Fengcheng, Fengxian, Shanghai 201411 Tel: +86 21 5752 2291 Fax: +86 21 5752 1753 info@oceansouth.com



OCEANSOUTH AUSTRALIA (Victoria, Australia)

0

OCEANSOUTH NEW ZEALAND (Auckland, New Zealand)

0

CONTENTS

PAG	E PRODUCTS	PA	GE PRODUCTS	PAG	BE PRODUCTS	PAG	E PRODUCTS
	BIMINI TOPS	39	Jet Ski Cover for Seadoo / Yamaha (NEW)		MARINE FURNITURE		SAILING DINGHY COVERS
06	Cruiser Bimini Tops (Stainless Steel)	40	Inflatable Boat Cover	86	Aluminium Deck Chair (NEW)	124	Covers for OPTIMIST, LASER
06	Sailboat Bimini Tops (Stainless Steel)	40	Rib Boat Cover - Style A Trailerable	86	Aluminium High Back Deck Chair (NEW)	124	Covers for 420, 470
07	3 Bow Bimini Top (Stainless Steel)	41	Rib Boat Cover - Style B & C	87	Premium Deck Chair (NEW)	125	Covers for FINN, 29ER
07	4 Bow Bimini Top (Stainless Steel)	42	Universal Trailerable/ Storage Cover	87	Large Marine Deck & Dock Chair (NEW)	125	Covers for 49ER, BIC
08	Bimini Components (Stainless Steel)	43	Boat Cover Components	88	Folding Deck Table (NEW)	126	Covers for RS AERO, RS QUEST
10	Roof Topper 2 Bow Bimini (Aluminium)	44	ATLAS Fabrics		BOAT CUSHIONS	126	Covers for RS 100, RS 200
10	2 Bow Classic Bimini (Aluminium)		OUTBOARD MOTOR COVERS	90	Boat Cushions	127	Covers for TASAR, PACER
11	3 Bow Classic Bimini (Aluminium)	47	Mercury Half, Full & Vented Cover	91	Boat Cushions PVC White (NEW)	127	Covers for CADET, OK
11	4 Bow Classic Bimini (Aluminium)	49	Yamaha Half, Full & Vented Cover	92	Boat Bench Cushions	128	Covers for IMPULSE, MIRROR
12	Whitewater Bimini Combo (Aluminium)	50	Suzuki Half, Full & Vented Cover	93	Boat Bench Cushions with Pockets	128	Covers for MINNOW, ETCHELLS
12	Whitewater Bimini (Aluminium)	53	Honda Half, Full & Vented Cover	94	Boat Deck Pillows (NEW)	129	Covers for YNGLING, J70
13	Whitewater Pro Bimini Combo (Aluminium)	55	Tohatsu Half, Full & Vented Cover (NEW)		COOLER CUSHIONS	129	Covers for J24, 2.4mR
13	Whitewater Bimini (Aluminium)	57	Evinrude Half, Full & Vented Cover	96	Cooler Ice Box/ Yeti Cushions (NEW)	130	Covers for FLYING DUTCHMAN, VXONE
14	Boat Arch	58	Universal Half / Full Cover		FISHING GEAR	130	Covers for WETA, SABRE
15	Rocket Launcher / 'Clamp-on' Rocket L	60	Trolling Motor Covers for MINN KOTA (NEW)	98	Small / Large Bait Board	131	Covers for RS FEVA, 505
16	Bimini Top Extension	61	Trolling Motor Covers for MOTOR GUIDE (NEW)	99	Extra Large Bait Board	131	Covers for EUROPE, LASER BAHIA
17	Rocket Launcher Bimini Top Extender (NEW)	62	Trolling Motor Covers for GARMIN (NEW)	100	Rectangle 90º & Oval 30º Rod Holders	132	Covers for PICO, BUG
18	Components	63	Propelller Covers	101	Quick Lift Rod Holders/ Rod Rack	134	Custom Flush Hatch Covers for Lewmar
	TOPS	64	Outboard Motor Carry Bag	102	Sea Anchor / Gunwale Storage Bin	135	Low Profile Hatch Covers for Lewmar
20	Oceansouth Seagull T-Top - Retractable		PEDESTALS & SWIVELS		LADDERS	136	High Profile Hatch Covers for Lewmar
21	T-Top (NEW DESIGN)	66	Pedestal Slider (NEW)	104	Short Base / Long Base 316 SS Ladder	137	Universal Hatch Covers
22	HD T-Tops - Console Mount (NEW DESIGN)	66	Titan / Metal Swivels	105	Gunwale / Fold Away Aluminium Ladder	138	Universal Winch Covers
23	HD T-Tops - Deck Mount (NEW DESIGN)	66	Aluminium Swivels (NEW)	106	Handrails	139	Hatch Mosquito Net (NEW)
24	Fisherman Top	67	Economy / Fixed Pedestals		TRAILER ACCESSORIES	140	Cockpit Table Covers
25	Targa Top (NEW)	68	Adjustable Pedestal	108	Trailer Guide Poles	141	Wheel Covers
26	Deck Top / Components	69	Waverider Pedestal	110	Stone Guard	142	Sailboat Awning
28	Bow & Stern Shade Extension	70	Dome Base Pedestal		HOOKS, PADDLES & OARS		
29	T-Top Extender (NEW)	71	Flat Base Pedestal (NEW DESIGN)	112	Boat Hooks / Paddles		
30	Enclosure T-Top / Console Cover for T-Top	72	Boat Seat Boxes (NEW)	113	Standard with T Handle / Telescopic Paddles		
	BOAT COVERS		BOAT SEATS	114	Kayak Paddles / Asymmetric Kayak Paddles		
32	Jumbo Boat Cover	74	Skipper Deluxe High Back Seat (NEW)	115	Aluminium Oars for Inflatable Dinghy (NEW)		
33	Pilot/Cruiser Boat Cover	76	Skipper Boat Seat	115	Aluminium Telescopic Oars (NEW)		
33	T-Top Boat Cover	77	Skipper Deluxe Seat (NEW)	116	Aluminium Oars		
34	Bowrider / XL Bowrider Boat Cover	78	Sirocco Seat	117	Flat Blade Oars		
35	Runabout / XL Runabout Boat Cover	80	Deluxe Seat	118	Heavy Duty Oars		
36	Centre / Side Console Boat Cover	81	High Back Deluxe Seat	119	Heavy Duty Oars - Split Shaft		
37	Cabin / Open Boat Cover	82	C-Seat	120	Outboard Backing Plate		
38	Universal Jet Ski Cover	83	Fisherman Seat	121	Large / Mini Signal Horn		
38	Jet Ski Cover for Kawasaki (NEW)	84	Boat Seat Covers	121	Trumpet Safety Fog Horn (NEW)		

V. Miner



STAINLESS STEEL BIMINI TOPS





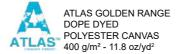
CRUISER BIMINI TOPS



Premium quality bimini tops with integrated storage boot
Top stitched double seams, sewn with UV bonded thread for maximum strength.
Integrated storage boot & support poles supplied. - 316 stainless steel components.

SAILBOAT BIMINI TOPS





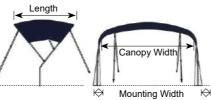




NA 066-2 1.35m 2.2m 2.25m 2.1 - 2.4m NA 066-3 1.55m 2.55m 2.55m 2.4 - 2.7m NA 066-4 1.55m 2.5m 2.85m 2.7 - 3.0m					MOUNTING WIDTH	CANOPY WIDTH	LENGTH	HEIGHT	SKU
NA 066-2 1.35m 2.2m 2.25m 2.1 - 2.4m NA 066-3 1.55m 2.5m 2.55m 2.4 - 2.7m NA 066-4 1.55m 2.5m 2.85m 2.7 - 3.0m					1.8 - 2.1m	1.95m	2.2m	1.35m	NA 066-1
NA 066-4 1.55m 2.5m 2.85m 2.7 - 3.0m			Length		2.1 - 2.4m	2.25m	2.2m	1.35m	NA 066-2
- / \ \ / \					2.4 - 2.7m	2.55m	2.5m	1.55m	NA 066-3
÷ / \ \ /	anopy Width	K	N M	eight	2.7 - 3.0m	2.85m	2.5m	1.55m	NA 066-4
NA 066-5 1.55m 2.5m 3.15m 3.0 - 3.3m - 7		1		- Ŧ	3.0 - 3.3m	3.15m	2.5m	1.55m	NA 066-5



SKU	HEIGHT	LENGTH	CANOPY WIDTH	MOUNTING WIDTH
NA 065-1	1.35m	1.3m	1.95m	1.8 - 2.1m
NA 065-2	1.35m	1.3m	2.25m	2.1 - 2.4m
NA 065-3	1.55m	1.6m	2.55m	2.4 - 2.7m
NA 065-4	1.55m	1.6m	2.85m	2.7 - 3.0m
NA 065-5	1.55m	1.6m	3.15m	3.0 - 3.3m
NA 065-5 F065-1, F065-2 *COLOUR SK	, F065-3, F06	5-4, F065-5 R	eplacement Fa	abric











3 BOW STAINLESS STEEL BIMINI TOPS

4 BOW STAINLESS STEEL BIMINI TOPS

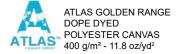
Premium quality bimini tops with integrated storage boot

- Top stitched double seams, sewn with UV bonded thread for maximum strength
- Integrated storage boot

SUITABLE FOR

- 316 stainless steel components.





(Blue)B (Black)BK (Grey)G (Sand)S (Marron)M (White)W





Open Boats

SKU	CANOPY WIDTH	MOUNTING WIDTH
MA 263-1	1.4m	1.5 - 1.7m
MA 263-2	1.6m	1.7 - 1.9m
MA 263-3	1.8m	1.9 - 2.1m
MA 263-4	2.0m	2.1 - 2.3m
	063-3, F063-4- Replaceme QUIRED WHEN ORDER	

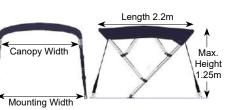
 \bigtriangledown

Side Console

 \searrow


Center Console

Runabouts

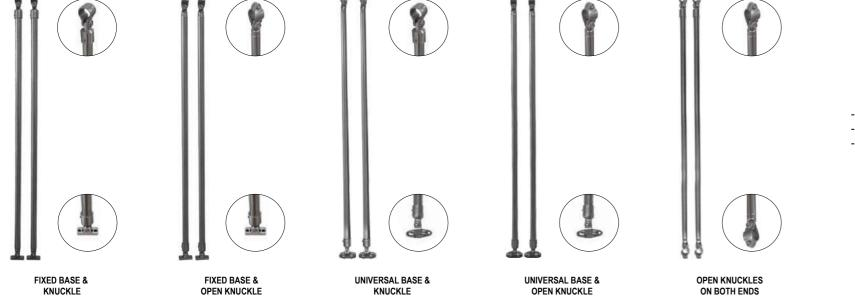


STAINLESS STEEL COMPONENTS





MA 051-63



MA 051-62

MA 051-61

OPEN KNUCKLES ON BOTH ENDS MA 051-64

- Supplied in pairs. - Ø25 Stainless Steel tube - Length 1050mm.



MA 051-60

Maximum Width 1.9m * Framework can be trin 35 1S 12 A

ALUMINIUM BIMINI TOPS





ROOF TOPPER FOLDING BIMINI TOPS









Premium quality bimini tops for

- Stores neatly in the included bag

- Sturdy Ø25mm aluminium tubing.

- Innovative self-locking tension

roof topper boats

when not in use.

hook system.

ATLAS GOLDEN RANGE DOPE DYED POLYESTER CANVAS 400 g/m² - 11.8 oz/yd²

SUITABLE FOR Open Boats

Inflatable Boats

(Blue) B (Sand) S

2 BOW CLASSIC BIMINI TOPS

Optional Components Inflatable Boat Mounts available 50390 DECK MOUNT



Premium quality bimini tops with integrated storage boot

ING WIDTH
- 1.3m
3 - 1.5m
i - 1.7m

	Length 1.6m
Canopy Width	Max. Heigh
Mounting Width	







ALUMINIUM BIMINI TOPS



3 BOW CLASSIC BIMINI TOPS







ATLAS GOLDEN RANGE DOPE DYED POLYESTER CANVAS 400 g/m² - 11.8 oz/yd²



Open Boats



Premium quality bimini tops with integrated storage boot

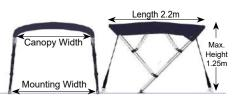
SKU	CANOPY WIDTH	MOUNTING WIDTH
MA 062-1	1.4m	1.5 - 1.7m
MA 062-2	1.6m	1.7 - 1.9m
MA 062-3	1.8m	1.9 - 2.1m
062-1. F062-2.	F062-3 - Replacement Fabric	

*COLOUR SKU REQUIRED WHEN ORDERING e.g MA 062-1B



SKU	CANOPY WIDTH	MOUNTING WIDTH
MA 063-1	1.4m	1.5 - 1.7m
MA 063-2	1.6m	1.7 - 1.9m
MA 063-3	1.8m	1.9 - 2.1m
MA 063-4	2.0m	2.1 - 2.3m
	F063-3, F063-4- Replacen REQUIRED WHEN ORD	

Side Console







WHITEWATER BIMINI TOP - WITH ROCKET LAUNCHER



Ø25mm ALUMINIUM TUBE 1.6mm WALL THICKNESS



WHITEWATER BIMINI TOP



ATLAS GOLDEN RANGE DOPE DYED POLYESTER CANVAS 400 g/m² - 11.8 oz/yd²





SKU	CANOPY WIDTH	MOUNTING WIDTH			SKU	CANOPY WIDTH	MOUNTING WIDTH		
MA 093-0	1.2m	1.3 - 1.5m			MA 090-0	1.2m	1.3 - 1.5m		
MA 093-1	1.4m	1.5 - 1.7m		< Length 1.3m >	MA 090-1	1.4m	1.5 - 1.7m		
MA 093-2	1.6m	1.7 - 1.9m	Canopy Width		MA 090-2	1.6m	1.7 - 1.9m	Canopy Width	
MA 093-3	1.8m	1.9 - 2.1m	F 1	Max.	MA 090-3	1.8m	1.9 - 2.1m		į.
MA 093-4	2.0m	2.1 - 2.3m		Height 1.2m	MA 090-4	2.0m	2.1 - 2.3m		
	0-2 , F090-3, F090-4 Repl QUIRED WHEN ORDER		Mounting Width			0-2 , F090-3, F090-4 Repl EQUIRED WHEN ORDER		Mounting Width	





WHITEWATER BIMINI TOPS

WHITEWATER PRO BIMINI TOP



WHITEWATER PRO BIMINI TOP - WITH ROCKET LAUNCHER





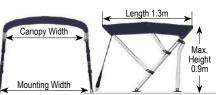
SKU	CANOPY WIDTH	MOUNTING WIDTH
MA 099-1	1.3m	1.5 - 1.7m
MA 099-2	1.5m	1.7 - 1.9m
MA 099-3	1.7m	1.9 - 2.1m
F099-1, F099-2, F	099-3 Replacement Fabric	

*COLOUR SKU REQUIRED WHEN ORDERING e.g MA 099-1B

3mm WALL THICKNESS

	Length 1.3m
Canopy Width	\uparrow
1 1	Max.
1 1	Heigh 0.9m
Mounting Width	

SKU	CANOPY WIDTH	MOUNTING WIDTH
MA 095-1	1.3m	1.5 - 1.7m
MA 095-2	1.5m	1.7 - 1.9m
MA 095-3	1.7m	1.9 - 2.1m



BOAT ARCH







Ø32mm 316 STAINLESS STEEL Tube 1.2mm WALL THICKNESS



- The free-standing Oceansouth boat arch is an excellent addition to your boat. It is easily assembled and features unique universal mounts. The universal base mount has a beveled base, enabling a variety of possible mounting positions.
- 32mm (1 1/4") tube & AISI 316 stainless steel.
- Designed to fit any boat.
- Foldable for storage & trailering.
- Supplied support plates allow for the installation of
- lights and navigation Instruments.
- Adjustable width and height.









MA 009



ROCKET LAUNCHERS



FREE STANDING ROCKET LAUNCHER



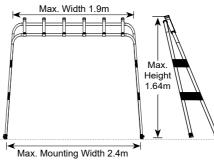
Ø32mm ALUMINIUM TUBE 1.6mm WALL THICKNESS

The Oceansouth free-standing rocket launcher is a fantastic upgrade for your boat, allowing rods to be safely stowed above deck space. It is easily assembled and features unique universal mounts. The universal base mount has a beveled base, enabling a variety of

possible mounting positions.

- 6 Hi-Impact non-corrosive polymer rod holder - metallic finish. - All connectors and mounts made from marine grade nylon.
- Crossbars can be used to mount equipment.

SKU	MAX.	MAX.	MAX. MOUNTING
	WIDTH	HEIGHT	WIDTH
MA 100	1.9m	1.64m	2.4m



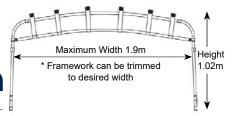
'CLAMP ON' ROCKET LAUNCHER



The 'clamp-on' rocket launcher has been designed to team with just about any bimini or canopy with 25mm framework. The sleek and robust design will compliment any boat top.

- Attaches to bimini constructed with 25mm tube.
- Fits biminis or canopies up to 1.9m canopy width.
- Alloy double knuckle clamp attaches
- rocket launcher firmly to bimini frame. - All fasteners made from 316 grade stainless steel.
- Can be trimmed to suit your bimini width.

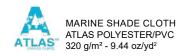
SKU	MAXIMUM WIDTH
MA 110	1.9m






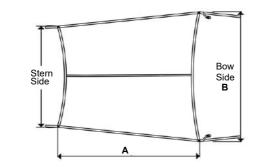


BIMINI TOP EXTENSION









This versatile sunshade kit extends the shaded area of the bimini. It takes only a few minutes to install and is easily folded for compact storage. It can be used while anchored or motoring at up to 20 knots.

- Ø32mm Ø25mm adjustable aluminium poles
- with tapered collar ends, fit securely into rod holder mounts.
- Excellent tear and abrasion resistance.
- Polyester webbing straps with adjustment buckles.
- Webbing reinforced surround edges and attachment loops.






BIMINI EXTENSIONS

NEW AIR FLOW – MARINE SHADE CLOTH



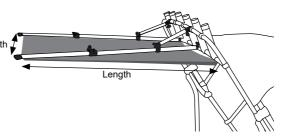
ROCKET LAUNCHER BIMINI TOP EXTENDER

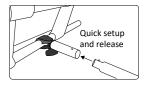
MARINE SHADE CLOTH ATLAS POLYESTER/PVC 320 g/m² - 9.44 oz/yd²



WIDTH LENGTH SKU MA 044-1 1.37m 1.21m MA 044-2 1.82m 2.52m

*COLOUR SKU REQUIRED WHEN ORDERING e.g MA 044-1B





Oceansouth's new rocket launcher bimini top extender was designed for effortless installation. It provides reliable sun protection and is easy to uninstall and store when not in use.

- Secures tightly to the boat's existing rod rack with rail mounts, thumb screws, web strapping and buckles for a firm hold.
- Made with lightweight yet strong 25mm anodised aluminium poles for durability and adjustability.
- Compatible with oceansouth clamp-on rod racks and most 25mm stainless steel or aluminium frames.
- Provides reliable sun protection and is easy to remove and store when unused.
- Marine-Grade durability: UV-treated AIRFLOW fabric withstands harsh conditions and handles speeds up to 30 knots.

COMPONENTS



FIXED MA 051-4

TYPE

ANGLED MA 051-5

SIZE

700-1250mm

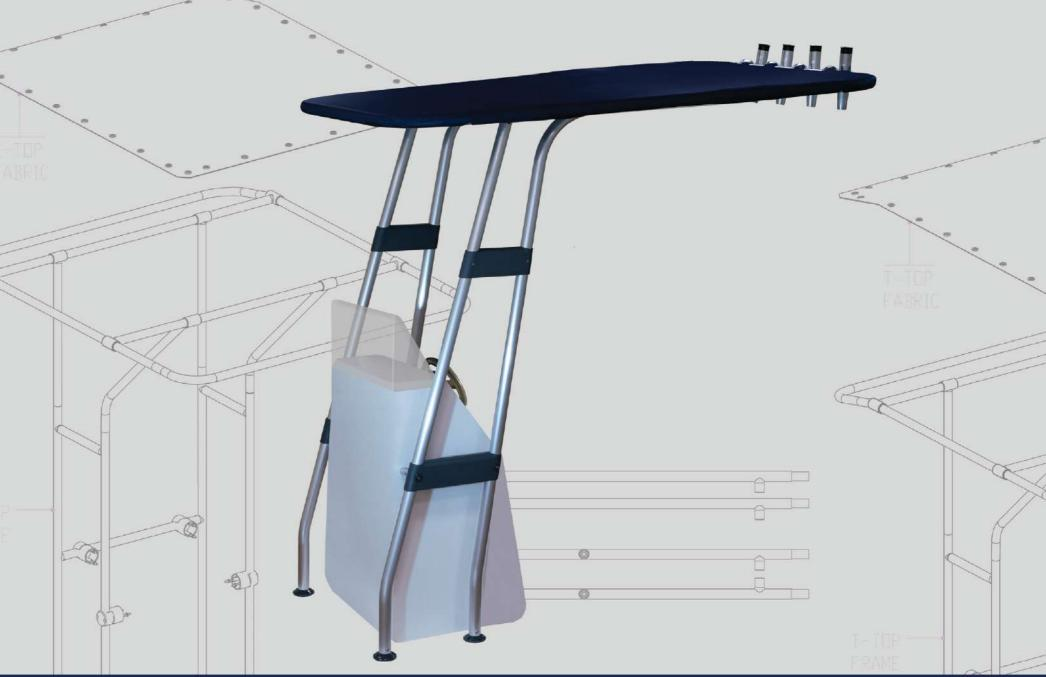
1100mm

900mm

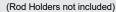




T-TOPS & BOAT TOPS











OCEANSOUTH SEAGULL T-TOP (RETRACTABLE)



SEAGULL



ATLAS GOLDEN RANGE ATLAS DOPE DYED POLYESTER CANVAS 400 g/m² - 11.8 oz/yd²



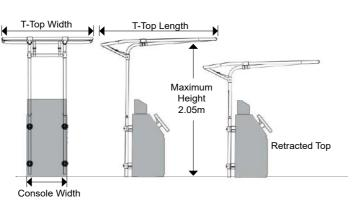
Designed to fit centre or side console boats

- Versatile mounting options.
- Adjustable height and width.
- Retractable or removable for when not in use.
- 316 grade stainless steel fasteners.





F081-0, F081-1, F081-2 Replacement Fabric *COLOUR SKU REQUIRED WHEN ORDERING e.g MA 081-0BK











T-TOPS



OCEANSOUTH SIGNATURE T-TOP





ATLAS GOLDEN RANGE DOPE DYED POLYESTER CANVAS 400 g/m² - 11.8 oz/yd²



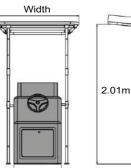
1 11 1

1.7m

- Top can be removed for storage.
- 2.01m maximum height.
- Aerodynamic, sleek design.
- Optional rod holders & accessory mounts available.
- All connectors & mounts made from marine grade polymers.
- 316 grade stainless steel fasteners.

SKU	T-TOP LENGTH	T-TOP WIDTH	HEIGHT
MA 180A	1.7m	1.2m	2.01m
MA 181A	1.7m	1.4m	2.01m

*COLOUR SKU REQUIRED WHEN ORDERING e.g MA 180A-B



Max Console Width 1m















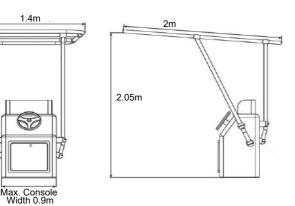
ATLAS GOLDEN RANGE ATLAS DOPE DYED POLYESTER CANVAS 400 g/m² - 11.8 oz/yd²



- Top can be removed for storage.

- Optional rod holders & accessory mounts available.
 All connectors & mounts made from marine grade polymers.
- 316 grade stainless steel fasteners.

SKU	DESCRIPTION
MA 185W	Powder Coated White Frame
MA 185G	Powder Coated Grey Frame
MA 185BK	Powder Coated Black Frame
MA 185A	Anodised Frame
*COLOUR SK	U REQUIRED WHEN ORDERING e.g MA 185W-B











HEAVY DUTY T-TOPS








HEAVY DUTY T-TOP





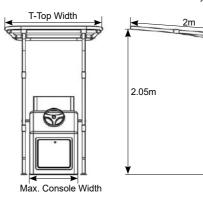
ATLAS GOLDEN RANGE DOPE DYED POLYESTER CANVAS 400 g/m² - 11.8 oz/yd²



37.2cm

- Top can be removed for storage.
 Optional rod holders & accessory mounts available.
 All connectors & mounts made from marine grade polymers.
 316 grade stainless steel fasteners.

SKU	DESCRIPTION	T-TOP WIDTH	MAX. CONWIDTH
IA 182W	Powder Coated White	1.4m	0.9m
IA 182G	Powder Coated Grey	1.4m	0.9m
IA 182BK	Powder Coated Black	1.4m	0.9m
IA 182A	Anodised	1.4m	0.9m
IA 183W	Powder Coated White	1.6m	1.1m
IA 183G	Powder Coated Grey	1.6m	1.1m
IA 183BK	Powder Coated Black	1.6m	1.1m
IA 183A	Anodised	1.6m	1.1m
*COLOUR	SKU REQUIRED WHEN O	RDERING e.g MA 182W-B	







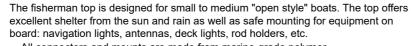


FISHERMAN TOP









420 RENEGADE S.C.

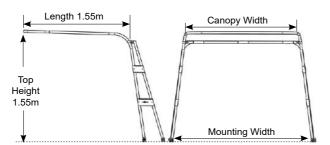
- All connectors and mounts are made from marine-grade polymer.
- UV resistant nylon components.

12 577

- 316 grade stainless steel fasteners.
- Extremely durable and performs efficiently at speeds of up to 50 knots.
- Suitable for road trailering at moderate speeds.

SKU	MOUNTING WIDTH	CANOPY WIDTH
MA 050-1	1.5m - 1.7m	1.23m
MA 050-2	1.7m - 1.9m	1.43m
MA 050-3	1.9m - 2.1m	1.63m
MA 050-4	2.1m - 2.3m	1.83m
*COLOUR SKIL		

*COLOUR SKU REQUIRED WHEN ORDERING e.g MA 050-1B









BOAT TOPS





TARGA TOP

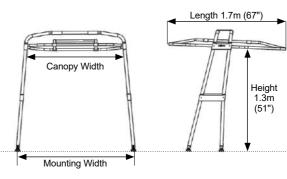




ATLAS GOLDEN RANGE DOPE DYED POLYESTER CANVAS 400 g/m² - 11.8 oz/yd²

- Stylish black powder coated aluminium upright Ø44mm frame and Ø32mm canopy frame.
 316-Marine grade stainless steel fasteners, all connectors and mounts made from marine grade nylon.
- Aerodynamic sleek design. Easy to remove & clean canopy fabric.
 Travels comfortably on the water at 35-40 knots.
- Optional rod holders & accessory mounts are available.
- The Ø44mm crossbars can also be used to mount other equipment such as GPS, VHF, or navigation lights.

WIDTH
(55")
(63")
(71")
(79")



(Black) BK



BOAT TOPS

COMPONENTS







DECK TOP



ATLAS GOLDEN RANGE DOPE DYED POLYESTER CANVAS 400 g/m² - 11.8 oz/yd²

(Blue)B

l enati

Oceansouth's deck top is the most versatile top in the marine market, designed to fit a wide range of configurations.

- Ø32mm anodised aluminium tube.
- Marine grade nylon mounts and connectors.
- Stainless steel fittings.
- Top can be removed for storage.
- Medium assembling skills required.

SKU	CANOPY LENGTH	CANOPY WIDTH
MA 085-1	1.6m	1.8m
MA 085-2	2.0m	2.0m
MA 085-3	2.15m	2.15m
MA 085-4	2.15m	2.5m
F085-1, F085-2,	F085-3, F085-4 Replaceme	ent Fabric

21042 MOUNT FOR

Ø44mm COMPONENTS



21153 ROD HOLDER 21030 21021 JOINER 900 BASE MOUNT (PAIR) Ø32mm Ø32mm Ø32mm High impact polymer Polymer Polymer Metallic finish

DECK TOP COMPONENTS

Height 2.05m



T-TOP EXTENSIONS & COVERS







BOW SHADE EXTENSIONS

DOPE DYED POLYESTER CANVAS 220 g/m² - 6.5oz/yd2



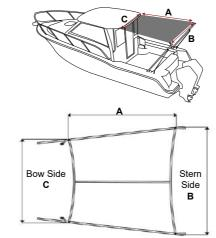




- The stern shade kit is simple to install, extending the shaded area up to 2.3m.

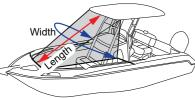
Supplied with stainless steel telescopic poles (1.3m - 2m) that fit securely into rod holder mounts.
Shade's height can be adjusted for comfortable seating or standing.
Use at anchor or motoring up to 20 knots.

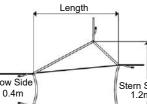
SKU	Α	В	С
MA 045-1	1.2m (4')	1.5m (5')	1.2m (4')
MA 045-2	1.5m (5')	1.5m (5')	1.2m (4')
MA 045-3	1.8m (6')	1.5m (5')	1.2m (4')
MA 045-4	1.8m (6')	2.1m (7')	1.5m (5')
MA 045-5	2.1m (7')	2.1m (7')	1.5m (5')
MA 045-6	2.4m (8')	2.1m (7')	1.5m (5')
MA 045-7	2.6m (8.5')	2.0m (6.5')	1.7m (5.5')
MA 045-8	2.9m (9.5')	2.0m (6.5')	1.7m (5.5')
MA 045-9	2.6m (8.5')	2.3m (7.5')	2.0m (6.5')
MA 045-10	2.9m (9.5')	2.3m (7.5')	2.0m (6.5')
MA 045-11	2.9m (9.5')	2.6m (8.5')	2.3m (7.5')
MA 045-12	3.2m (10.5')	2.6m (8.5')	2.3m (7.5')
MA 045-13	2.9m (9.5')	2.9m (9.5')	2.6m (8.5')
MA 045-14	3.2m (10.5')	2.9m (9.5')	2.6m (8.5')
*COLOUR SI	U REQUIRED W	HEN ORDERING	G e.g MA 045-1B



- Ideal for T-Tops, they attach effortlessly to create an extensive shaded area.
- It can also be installed for extended periods to protect cushions from damaging UV rays.
- Folds neatly away for compact storage.

SKU	LENGTH	WIDTH
MA 047-1	2.00m (6')	2.75m (9')
MA 047-2	2.13m (7')	2.75m (9')
MA 047-3	2.45m (8')	2.9m (9.5')
MA 047-4	2.75m (9')	3.05m (10')
*COLOUR SKU R	EQUIRED WHEN ORDE	RING e.g MA 047-1B







Bow Side 0.4m	Ste
	\langle

28		
0		





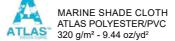






T-TOP EXTENDER





(Blue) B	(Black) BK	(Grey) G	(Sand) S	(White)W



Length

SKU	WIDTH	LENGTH
MA 049-1	1.37m	1.21m
MA 049-2	1.82m	1.52m

*COLOUR SKU REQUIRED WHEN ORDERING e.g MA 049-1BK

The free-standing T-Top extender is a versatile sunshade extension that extends the shaded area of the boat.

- The extension kit extends the shaded area up to 1.52m
- Marine shade cloth specially designed to reduce wind flaps
- Breathable and UV-resistant fabric.
- Supplied with stainless steel telescopic poles, fabric & polyester webbing straps.
- Easy install into existing rod holders. - Webbing straps easily secure to your existing
- T-top frame. - Easily removed for storage.
- No tools or drilling required.







COVERS FOR T-TOPS



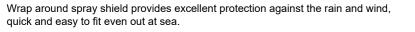
10 - C - C



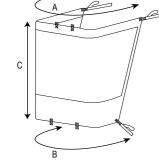


ENCLOSURES FOR T-TOPS





- Secure and easy attachment with
- polyester webbing straps and adjustment buckles.
- Unobstructed side and front views. Reinforced top and base hem for added
- strength against the strongest gales. Easily removed, roll up and stored when not in use.



SKU	SIZE	А	В	с
MA 089-2	Consoles up to 700mm	2.63m	1.70m	1.05m
MA 089-3	Consoles over 700mm	3.03m	2.10m	1.05m

TLAS	DOPE DYED POLYESTER CANVAS 240 g/m ² - 7.1oz/yd ²	(Black) BK (Grey
		~~~~



**CONSOLE COVER FOR T-TOP** 

#### 25mm webbing & nylon Full length size #8 adjustment buckles derlin zipper



### Elasticized band

across helm seat.

- Center console T-Top cover is easily attached to the underside of T-Top.
- Designed to cover the console and helm seat.

SKU	WIDTH	LENGTH	HEIGHT
MA 083-2	1.2m	1.5m	1.8m
MA 083-3	1.2m	1.83m	1.8m
MA 083-4	1.3m	2.15m	1.8m



## **BOAT COVERS**





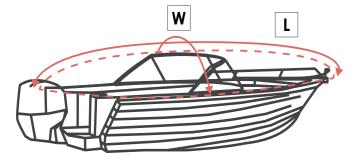
### **BOAT COVER MEASURING INSTRUCTIONS**

### **OVERALL FABRIC MEASUREMENTS**

OVERALL COVER DIMENSIONS

#### W Overall fabric width

L Overall fabric length



#### 1. MEASURE THE OVERALL FABRIC LENGTH

Using a tape measure, take the following measurements on your boat making sure you measure from 20-30cm below the point of the bow of the boat (assume this is where the hem of the cover will be) all the way back to 20-30cm below the stern, ensuring the tape measure goes over the highest parts of the boat, ie, windscreen, bimini, roof, rocket launchers, stern bait board (whichever of these is applicable).

#### 2. MEASURE THE OVERALL FABRIC WIDTH

Using a tape measure, take a measurement 20-30cm below the widest part of your boat on the port side gunnel and across to 20-30cm below the opposite starboard gunnel ensuring that the measurement goes over the highest part of the boat, windscreen, bimini, rocket launcher (whichever of these is applicable).



### JUMBO BOAT COVER



- Specifically designed to fit centre cabin style (with bimini) boats.
- High cut pattern will comfortably fit over high rails and rocket launchers.
- Adjustable bow opening to accommodate bow sprit and anchor.
- Heavy duty cover, ideal for short or long term storage.
- Available in black and grey.
- Recommended for light trailering use, 60km/h maximum.

SKU	BOAT LENGTH	MAX. BEAM WIDTH	MAX. HEIGHT	FABRIC WIDTH	FABRIC LENGTH
MA 501-0	5.2 - 5.8m	2.40m	1.35m	5250mm	7680mm
MA 501-1	5.8 - 6.4m	2.40m	1.35m	5300mm	8180mm
MA 501-2	6.4 - 7.0m	2.50m	1.35m	5500mm	8830mm
MA 501-3	7.0 - 7.6m	2.70m	1.50m	5700mm	9480mm
MA 501-4	7.6 - 8.2m	2.90m	1.50m	5900mm	10080mm
Use BK with the product SKU when ordering Black Cover e.g. MA 501-0BK					



### **BOAT COVERS**



### **PILOT/CRUISER BOAT COVER**



- Specifically designed to fit pilot/cruiser boats.
- Air vents on each side of the cover.
- Twin rope cleat for easy tightening.
- Heavy duty cover, ideal for short or long term storage.
- Supplied with large storage bag & high quality webbing straps.
- Recommended for light trailering use.

SKU	BOAT LENGTH	MAX. BEAM WIDTH	FABRIC WIDTH	FABRIC LENGTH		
MA 503-1	5.5 - 6.0m	2.5m	5900mm	8400mm		
MA 503-2	6.0 - 6.5m	2.7m	5900mm	9000mm		
MA 503-3	6.5 - 7.0m	2.7m	5900mm	9500mm		
MA 503-4	7.0 - 7.5m	2.9m	6300mm	9900mm		
MA 503-5	7.5 - 8.0m	2.9m	6300mm	10400mm		
MA 503-6	8.0 - 8.5m	3.1m	7100mm	11600mm		
MA 503-7	8.5 - 9.0m	3.1m	7100mm	12100mm		
MA 503-8	9.0 - 10.0m	3.5m	7400mm	13200mm		
MA 503-9	10.0 - 11.0m	3.5m	7400mm	14200mm		
	Use BK with the product SKU when ordering Black Cover e.g. MA 503-1BK					

### **T-TOP BOAT COVER**



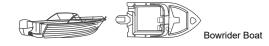
- Specifically designed to fit T-Top boats.
- Heavy duty cover, ideal for short or long term storage.
- Recommended for light trailering use, 60km/h maximum.

	• •			
SKU	BOAT LENGTH	MAX. BEAM WIDTH	FABRIC WIDTH	FABRIC LENGTH
MA 505-1	5.3 - 5.6m	2.6m	5900mm	7950mm
MA 505-2	5.6 - 5.9m	2.6m	6000mm	8250mm
MA 505-3	5.9 - 6.2m	2.6m	6100mm	8600mm
MA 505-4	6.2 - 6.5m	2.6m	6200mm	8900mm
MA 505-5	6.5 - 6.8m	2.6m	6300mm	9200mm
MA 505-6	6.8 - 7.2m	2.6m	6400mm	9550mm
MA 505-7	7.2 - 7.5m	2.6m	6500mm	9800mm
MA 505-8	7.5 - 7.8m	2.6m	6500mm	10100mm
MA 505-9	7.8 - 8.1m	3m	6600mm	10400mm
MA 505-10	8.1 - 8.4m	3m	6700mm	10700mm
MA 505-11	8.4 - 8.7m	3m	6800mm	11000mm
MA 505-12	8.7 - 9.0m	3m	6900mm	11350mm
MA 505-13	9.0 - 9.3m	3m	6900mm	11600mm
MA 505-14	9.3 - 9.6m	3m	6900mm	11900mm
MA 505-15	9.6 - 9.9m	3m	6900mm	12150mm
MA 505-16	9.9 - 10.2m	3m	6900mm	12400mm
MA 505-17	10.2 - 10.5m	3m	6900mm	12700mm





#### **BOWRIDER BOAT COVERS**



- Designed with a wide cut and tailored to fit across windscreen. Fits boats with bow rails up to 150mm height and windscreens up to 600mm height.
- Available in black and grey.
- Trailerable and suitable for highway towing.

SKU	BOAT LENGTH	MAX. BEAM WIDTH	FABRIC WIDTH	FABRIC LENGTH
MA 200 - 9	4.7 - 5.0m	2.25m	3190mm	5660mm
MA 200 - 10	5.0 - 5.3m	2.40m	3360mm	5960mm
MA 200 - 11	5.3 - 5.6m	2.40m	3360mm	6300mm
MA 200 - 12	5.6 - 5.9m	2.45m	3400mm	6600mm
MA 200 - 13	5.9 - 6.3m	2.50m	3440mm	7040mm
MA 200 - 14	6.3 - 6.7m	2.50m	3440mm	7440mm
		unt OKU und an and arises DI		NPK

Use **BK** with the product SKU when ordering Black Cover e.g. **MA 200-9BK** 



- Premium quality covers suitable for large bowriders or runabouts without bowrails.
   Available in two styles for Inboard motors or for outboard Motors.

SKU	BOAT LENGTH	WIDTH	FABRIC WIDTH	FABRIC LENGTH
	BOATS WITH O	UTBOARD MOT	ORS	
MA 200A-15	6.7m - 7.2m (21' 9" - 22' 6")	2.7m (8' 8")	5.1m	9.4m
MA 200A-16	7.2m - 7.8m (22' 7" - 25' 6")	2.7m (8' 8")	5.1m	10m
MA 200A-17	7.8m - 8.4m (25' 7" - 27' 6")	2.9m (9' 6")	5.3m	10.6m
MA 200A-18	8.4m - 9.0m (27' 7" - 29' 6")	3.1m (10' 2")	5.5m	11.2m
MA 200A-19	9.0m - 9.6m (29' 7" - 31' 6")	3.1m (10' 2")	5.5m	11.7m
MA 200A-20	9.6m - 10.2m (31' 7" - 33' 6")	3.1m (10' 2")	5.5m	12.3m
	BOATS WITH	INBOARD MOTO	RS	
MA 200B-15	6.7m - 7.2m (21' 9" - 22' 6")	2.7m (8' 8")	5.1m	9m
MA 200B-16	7.2m - 7.8m (22' 7" - 25' 6")	2.7m (8' 8")	5.1m	9.6m
MA 200B-17	7.8m - 8.4m (25' 7" - 27' 6")	2.9m (9' 6")	5.3m	10.1m
MA 200B-18	8.4m - 9.0m (27' 7" - 29' 6")	3.1m (10' 2")	5.5m	10.7m
MA 200B-19	9.0m - 9.6m (29' 7" - 31' 6")	3.1m (10' 2")	5.5m	11.3m
MA 200B-20	9.6m - 10.2m (31' 7" - 33' 6")	3.1m (10' 2")	5.5m	11.9m



### **BOAT COVERS**



### **RUNABOUT BOAT COVERS**





Premium quality covers for large runabouts and cuddy cabin boats with bowrails.
 Available in two styles - for Inboard motors or for outboard motors.

SKU	BOAT LENGTH	WIDTH
	BOATS WITH OUTBOAF	RD MOTORS
MA 203A-15	6.7m - 7.2m (21' 9" - 22' 6")	<b>2.7m</b> (8' 8")
MA 203A-16	7.2m - 7.8m (22' 7" - 25' 6")	<b>2.7m</b> (8' 8")
MA 203A-17	7.8m - 8.4m (25' 7" - 27' 6")	<b>2.9m</b> (9' 6")
MA 203A-18	8.4m - 9.0m (27' 7" - 29' 6")	<b>3.1m</b> (10' 2")
MA 203A-19	9.0m - 9.6m (29' 7" - 31' 6")	<b>3.1m</b> (10' 2")
MA 203A-20	9.6m - 10.2m (31' 7" - 33' 6")	<b>3.1m</b> (10' 2")
	BOATS WITH INBOARD	MOTORS
MA 203B-15	6.7m - 7.2m (21' 9" - 22' 6")	<b>2.7m</b> (8' 8")
MA 203B-16	7.2m - 7.8m (22' 7" - 25' 6")	<b>2.7m</b> (8' 8")
MA 203B-17	7.8m - 8.4m (25' 7" - 27' 6")	<b>2.9m</b> (9' 6")
MA 203B-18	8.4m - 9.0m (27' 7" - 29' 6")	<b>3.1m</b> (10' 2")
MA 203B-19	9.0m - 9.6m (29' 7" - 31' 6")	<b>3.1m</b> (10' 2")
MA 203B-20	<b>9.6m - 10.2m</b> (31' 7" - 33' 6")	<b>3.1m</b> (10' 2")

- Tailored fit across windscreen & smooth fit to stern. - Fits boats with bow rails up to 250mm height and windscreen up to 600mm height. - Trailerable and suitable for highway towing.

SKU	BOAT LENGTH	MAX. BEAM WIDTH	FABRIC WIDTH	FABRIC LENGTH
MA 203 - 6	4.1 - 4.3m	1.95m	2990mm	5020mm
MA 203 - 7	4.3 - 4.5m	2.05m	2990mm	5220mm
MA 203 - 8	4.5 - 4.7m	2.05m	2990mm	5420mm
MA 203 - 9	4.7 - 5.0m	2.25m	3190mm	5720mm
MA 203 - 10	5.0 - 5.3m	2.40m	3360mm	6020mm
MA 203 - 11	5.3 - 5.6m	2.40m	3360mm	6320mm
MA 203 - 12	5.6 - 5.9m	2.45m	3410mm	6620mm
MA 203 - 13	5.9 - 6.3m	2.50m	3460mm	7020mm
MA 203 - 14	6.3 - 6.7m	2.50m	3460mm	7420mm





#### **CENTRE CONSOLE BOAT COVER**



### SIDE CONSOLE BOAT COVER



Side Console Boat

- Wider cut across beam accommodates centre console.

- Fits boats with bow rails up to 350mm height and console
- (measured from Gunwale) up to 800mm height.
- Trailerable and suitable for highway towing.

- Snecia	al cut to	allow	room	for	side	console.	
- Opecie	ai cui iu	allow	100111	IUI	Siuc	console.	

- Fits boats with bow rails up to 150mm height and console
- (measured from Gunwale) up to 700mm in height.
- Trailerable and suitable for highway towing.

SKU	BOAT LENGTH	MAX. BEAM WIDTH	FABRIC WIDTH	FABRIC LENGTH
MA 204 - 9	4.7 - 5.0m	2.25m	3270mm	5816mm
MA 204 - 10	5.0 - 5.3m	2.40m	3420mm	6115mm
MA 204 - 11	5.3 - 5.6m	2.40m	3420mm	6415mm
MA 204 - 12	5.6 - 5.9m	2.45m	3470mm	6715mm
MA 204 - 13	5.9 - 6.3m	2.50m	3520mm	7115mm
MA 204 - 14	6.3 - 6.7m	2.50m	3520mm	7515mm

SKU	BOAT LENGTH	MAX. BEAM WIDTH	FABRIC WIDTH	FABRIC LENGTH
MA 205 - 6	4.1 - 4.3m	1.95m	2895mm	4960mm
MA 205 - 7	4.3 - 4.5m	2.05m	2940mm	5110mm
MA 205 - 8	4.5 - 4.7m	2.05m	2995mm	5397mm
MA 205 - 9	4.7 - 5.0m	2.25m	3195mm	5697mm
MA 205 - 10	5.0 - 5.3m	2.40m	3445mm	5997mm
MA 205 - 11	5.3 - 5.7m	2.40m	3445mm	6297mm





### **BOAT COVERS**



### **CABIN CRUISER BOAT COVER**



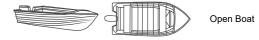
- Tailored profile cut to accommodate cabin.

- Trailerable and suitable for highway towing.

Cabin Cruiser Boat

- Fits boats with bow rails up to 400mm height and windscreen or cabin up to 900mm height.

### **OPEN BOAT COVER**



- Smooth fit across boat and around hull.

- Fits boats with bow rails up to 150mm height.

- Available in black and grey.

- Trailerable and suitable for highway towing.

SKU	BOAT LENGTH	MAX. BEAM WIDTH	FABRIC WIDTH	FABRIC LENGTH
IA 201 - 9	4.7 - 5.0m	2.25m	3360mm	5640mm
IA 201 - 10	5.0 - 5.3m	2.40m	3900mm	5940mm
IA 201 - 11	5.3 - 5.6m	2.40m	3900mm	6300mm
IA 201 - 12	5.6 - 5.9m	2.45m	3950mm	6600mm
IA 201 - 13	5.9 - 6.3m	2.50m	4040mm	7140mm
IA 201 - 14	6.3 - 6.7m	2.50m	4040mm	7540mm

SKU	BOAT LENGTH	MAX. BEAM WIDTH	FABRIC WIDTH	FABRIC LENGTH		
MA 202 - 3	3.5 - 3.7m	1.60m	2050mm	4300mm		
MA 202 - 4	3.7 - 3.9m	1.70m	2150mm	4500mm		
MA 202 - 5	3.9 - 4.1m	1.80m	2250mm	4700mm		
MA 202 - 6	4.1 - 4.3m	1.95m	2400mm	4900mm		
MA 202 - 7	4.3 - 4.5m	2.05m	2500mm	5100mm		
MA 202 - 8	4.5 - 4.7m	2.05m	2500mm	5300mm		
MA 202 - 9	4.7 - 5.0m	2.25m	2700mm	5600mm		
MA 202 - 10	5.0 - 5.3m	2.4m	2700mm	5900mm		
MA 202 - 11	5.3 - 5.6m	2.4m	2700mm	6200mm		
Use BK with the product SKU when ordering Black Cover e.g. MA 202-3BK						

37

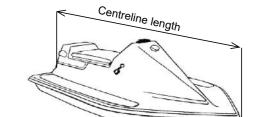






### **UNIVERSAL JET SKI COVER**

- A durable cover available in 3 sizes.
- Fits a variety of Jet ski styles.
- Water resistant and breathable.
- An excellent choice for year round storage or an economical trailerable cover.
  Shock cord in hem for easy fit & secure tie down straps to tie it down for trailering.



DOPE DYED POLYESTER CANVAS ATLAS" 280 g/m² - 8.2oz/yd²

38

SKU	CENTRELINE LENGTH
MA 077-1	2.5 - 2.9m
MA 077-2	2.9 - 3.4m
MA 077-3	3.4 - 3.7m

### COVERS FOR KAWASAKI (2020 MODELS ONWARDS)

- UV treated.
- Soft felt-lined underside.
- Internal 025mm web strap integrated into the hem.
- Adjustable buckle for ease of securing, no external straps required.
  Suitable for covering the Jet Ski/PWC whilst on a trailer, dry dock, pontoon or even when beached.





SKU	KAWASAKI MODEL
MA 077-K101	ULTRA 310
MA 077-K102	ULTRA LX
MA 077-K201	STX 160LX
MA 077-K202	STX 160X
MA 077-K301	SXR800
MA 077-K402	SX-R 1500
MA 077-K601	ULTRA 310LX
MA 077-K602	ULTRA 310LX-S







### **JET SKI COVERS**



### COVERS FOR SEADOO (2020 MODELS ONWARDS)

- UV treated.

- Soft felt-lined underside.

- Internal 025mm web strap integrated into the hem.

- Adjustable buckle for ease of securing, no external straps required.

- Suitable for covering the Jet Ski/PWC whilst on a trailer, dry dock, pontoon or even when beached.

SKU	SEADOO MODEL
MA 077-S305	FISHPRO SCOUT 130
MA 077-S601	FISHPRO SCOUT 130 (with BOX)
MA 077-S501	FISHPRO SCOUT 170 (with BOX)
MA 077-S502	FISHPRO TROPHY 170 (with BOX)
MA 077-S302	GTI 130
MA 077-S303	GTI SE 170
MA 077-S301	GTR 230
MA 077-S401	GTX 170
MA 077-S402	GTX 230
MA 077-S403	GTX LIMITED 300
MA 077-S304	RXP-X RS 300
MA 077-S404	RXT-X RS 300
MA 077-S101	SPARK 2UP
MA 077-S201	SPARK 3UP
MA 077-S102	SPARK TRIXX 2UP
MA 077-S102	SPARK TRIXX 3UP
MA 077-S405	WAKE PRO



SKU	YAMAHA MODEL
MA 077-Y203	EX
MA 077-Y202	EX DELUXE
MA 077-Y204	EXR
MA 077-Y404	FX CRUISER HO
MA 077-Y402	FX CRUISER SVHO
MA 077-Y401	FX LIMITED HO
MA 077-Y403	FX SVHO
MA 077-Y303	GP 1800
MA 077-Y302	GP 1800R HO
MA 077-Y301	GP 1800R SVHO
MA 077-Y501	JETBLASTER
MA 077-Y101	SUPERJET
MA 077-Y304	VX CRUISER
MA 077-Y306	VX CRUISER HO
MA 077-Y305	VX DELUXE

ATLAS GOLDEN RANGE DOPE DYED POLYESTER CANVAS 350 g/m² - 10.3 oz/yd²

### COVERS FOR YAMAHA (2020 MODELS ONWARDS)









### **INFLATABLE BOAT COVER**

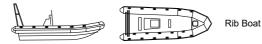


Inflatable Boat

- Designed to fit inflatable boats with low consoles and their outboard motors.
- Ideal for winter or long-term storage.
- Provides full protection for the boat.
- Double stiched lapped seam with the highest quality UV threads that ensures an extended life expectancy.
- 6mm braided rope encased in hem , rope ratchet for easy gathering and tighten down the cover.
- Storage bag supplied with a full set of rope ends, rope cleats and tie-down rope.

SKU	BOAT LENGTH	MAX. BEAM WIDTH	FABRIC WIDTH	FABRIC LENGTH
MA 601 - 1	2.3 - 2.6m	1.5m	2350mm	3280mm
MA 601 - 2	2.6 - 2.9m	1.55m	2450mm	3580mm
MA 601 - 3	2.9 - 3.2m	1.65m	2550mm	3930mm
MA 601 - 4	3.2 - 3.6m	1.75m	2660mm	4330mm
MA 601 - 5	3.6 - 3.9m	1.90m	2810mm	4650mm
MA 601 - 6	3.9 - 4.3m	2.00m	3000mm	5112mm
MA 601 - 7	4.3 - 4.7m	2.10m	3100mm	5510mm

### **RIB BOAT COVER** STYLE A – TRAILERABLE WITH REAR OPENINGS FOR ROLL BARS / ARCHES



- Trailerable and suitable for highway towing.

- Provide full protection for the boat.

- Double stitched overlap seams for added strength & durable, available in range of sizes.

SKU	BOAT LENGTH	MAX. BEAM WIDTH	FABRIC WIDTH	FABRIC LENGT
MA 602 - 6 🛛 🔳	3.9 - 4.2m	2.1m	3700mm	6000mm
MA 602 - 7 🛛 🔳	4.3 - 4.6m	2.1m	3700mm	6000mm
MA 602 - 8	4.7 - 5.0m	2.3m	3700mm	6000mm
MA 602 - 9	5.1 - 5.3m	2.3m	3800mm	6600mm
MA 602 - 10	5.4 - 5.6m	2.3m	3900mm	7000mm
MA 602 - 11	5.7 - 5.9m	2.3m	4000mm	7300mm
MA 602 - 12	6.0 - 6.3m	2.3m	4200mm	7600mm
MA 602 - 13	6.4 - 6.7m	2.5m	4300mm	7900mm
MA 602 - 14	6.8 - 7.1m	2.8m	4500mm	8400mm
MA 602 - 15	7.2 - 7.5m	2.8m	4600mm	8700mm
MA 602 - 16	7.6 - 7.9m	2.8m	4700mm	9100mm
MA 602 - 17	8.0 - 8.3m	2.8m	4800mm	9500mm
MA 602 - 18	8.4 - 8.7m	3.1m	5000mm	10000mm
MA 602 - 19	8.8 - 9.1m	3.1m	5100mm	10500mm



### **INFLATABLE BOAT COVERS**

#### **RIB BOAT COVER** STYLE B - FULL STORAGE COVER FOR RIBS FITTED WITH ROLL BARS /ARCHES

### Rib Boat

### **RIB BOAT COVER** STYLE C - FULL STORAGE COVER FOR RIBS FITTED WITH T-TOP

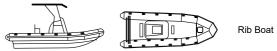


- Trailerable and suitable for highway towing.

- Ideal for winter or long-term storage.

- Provide full protection for the boat & double stitched overlap seams for added strength.

SKU	BOAT LENGTH	MAX. BEAM WIDTH	FABRIC WIDTH	FABRIC LENGTH
MA 603 - 6 🛛 🔳	3.9 - 4.2m	2.1m	4850mm	6000mm
MA 603 - 7 NE	4.3 - 4.6m	2.1m	4850mm	6000mm
MA 603 - 8	4.7 - 5.0m	2.3m	4850mm	6000mm
MA 603 - 9	5.1 - 5.3m	2.3m	4850mm	6600mm
MA 603 - 10	5.4 - 5.6m	2.3m	4850mm	7000mm
MA 603 - 11	5.7 - 5.9m	2.3m	4850mm	7300mm
MA 603 - 12	6.0 - 6.3m	2.3m	4900mm	7600mm
MA 603 - 13	6.4 - 6.7m	2.5m	5050mm	7900mm
MA 603 - 14	6.8 - 7.1m	2.8m	5350mm	8400mm
MA 603 - 15	7.2 - 7.5m	2.8m	5350mm	8700mm
MA 603 - 16	7.6 - 7.9m	2.8m	5350mm	9100mm
MA 603 - 17	8.0 - 8.3m	2.8m	5350mm	9500mm
MA 603 - 18	8.4 - 8.7m	3.1m	5650mm	10000mm
MA 603 - 19	8.8 - 9.1m	3.1m	5650mm	10500mm



- Trailerable and suitable for highway towing.

- Ideal for winter or long-term storage.

- Provide full protection for the boat.

- Double stitched overlap seams for added strength.

SKU	BOAT LENGTH	MAX. BEAM WIDTH
MA 604 - 12	<b>NEW</b> 6.0 - 6.3m	2.8m
MA 604 - 13	<b>NEW</b> 6.4 - 6.7m	2.8m
MA 604 - 14	6.8 - 7.1m	2.8m
MA 604 - 15	7.2 - 7.5m	2.8m
MA 604 - 16	7.6 - 7.9m	2.8m
MA 604 - 17	8.0 - 8.3m	2.8m
MA 604 - 18	8.4 - 8.7m	3.1m
MA 604 - 19	8.8 - 9.1m	3.1m
MA 604 - 20	9.2 - 9.5m	3.2m
MA 604 - 21	9.6 - 9.9m	3.2m
MA 604 - 22	10.0 - 10.5m	3.2m
MA 604 - 23	10.6 - 11.0m	3.2m

### **BOAT COVERS**

Recommended for light to moderate trailering.

(Select from semi-custom range for long distance travel).

**UNIVERSAL TRAILERABLE COVER** 

----

Reinforced polyester webbing loops

sewn into hem for easy fitting of tie-down straps.

ATLAS 220g/m² - 6.5oz/yd²

DOPE DYED POLYESTER CANVAS



Boats with Cabin or

Twin Rope Cleat

FABRIC LENGTH

4475mm

5220mm

5950mm

7185mm

for easy tightening

High Screen

bigger cover)

Opening for Anchor

FABRIC WIDTH

2200mm

2800mm

3400mm

3400mm

(Select one size























- No metal parts or abrasive seams. FABRIC MAX. BEAM SKU FITS BOATS LENGTH WIDTH

- Supplied with a tie down kit. - Protects boat from rain, dirt & UV rays.

- Suitable for seasonal storage.

- Light trailering and mooring.

- Extra strong 160g/m2 PE tarpualin fabric.

FULLY WATERPROOF

**UNIVERSAL STORAGE COVER** 

Jormal Boats

1.8m

2.05m

2.4m

2.6m

MAX. BEAM FABRIC FITS BOATS SKU WIDTH WIDTH MA 073-1 3.3 - 4.0m 1.8m 2200mm 4475mm MA 071-1 3.3 - 4.0m MA 073-2 4.0 - 4.5m 2.05m 2800mm 5220mm MA 071-2 4.0 - 4.5m MA 073-3 4.5 - 5.4m 2.4m 3400mm 5950mm MA 071-3 4.5 - 5.4m MA 073-4 5.4 - 6.4m 2.6m 3400mm 7185mm MA 071-4 5.4 - 6.4m



Supplied with tie-down straps,trailerable straps and a handy storage bag.

- A durable cover available in 4 sizes.

- Water resistant and breathable.

YEAR ROUND STORAGE OR

AN ECONOMICAL

TRAILERABLE COVER



42



### **BOAT COVER COMPONENTS**

#### SUPPORT POLE KIT

The Oceansouth cover support system extends the life of your cover by eliminating water pooling and debris collecting on the cover. It features the top and base solid wheel design which reduces skidding or movement of pole.

- Suits boats up to 24ft - 7.1m.

- Marine grade polymers components.
- Ø25mm Ø22mm hard anodised aluminium pole.
- 25mm webbing straps attach to top wheel extend across
- front and to the rear of boat.



#### COMPLETE KIT INCLUDES:

- Telescopic pole : 710mm - 1220mm with thumb screw adjuster. - 2 wheels base and top. - 20m adjustable webbing, quick release buckles.

#### **BOAT COVER VENT**



- Easily installed on cover. - Under plate locks into top dome, fastened with 4 screws (supplied). - Provides excellent ventilation around boat, preventing moisture build up, mould or mildew damage. - Essential for long term storage.

SKU	SIZE
21065	L: 107mm   W: 112mm   D: 35mm



#### TWIN **ROPE CLEAT** (Ratchet)

 Suits 8mm rope Roller auides & twin cleats allow for easy tightening of boat cover rope.



#### **TIE DOWN STRAP SET** WITH BUCKLES

- Set of 4 adjustable tie downs. Polyester woven webbing
- 25mm x 2.3 m.
- UV nylon quick release buckles.

#### **SNAP & SECURE ROPE HOOK TENSIONER**





- Marine-grade nylon hook with stainless steel spring lock. · Overall dimensions 75mm x 30mm.
- Ingenious design allows the rope to be pulled through the hook
- and lock into place. Suits rope and cord diameters 4mm-6mm.
  - Perfect for boating, caravaning, camping, household use.
  - Supplied as a pack of 4 hooks

21015

*Rope not included

#### *Not intended to be used as a hoist or pulley

**TIE DOWN PACKAGE** 

**TIE DOWN PACKAGE** OF 4 (P4)







SKU	DESCRIPTION
P4	Tie Down Package of 4 (P4)
P8	Tie Down Package of 8 (P8)

### **ATLAS FABRICS**





Blue - 500011 Maroon - 500013 Black - 500010 Sand - 500014 Grey - 500012

#### FABRIC FEATURES

27	┥┝		80 8 80 B	->>>>>>>>>>>>>-	***
100% HIGH TECH POLYESTER	FABRIC WIDTH ≈ 1.83 cm	≈ 400 g/m² (11.8 oz/yd² )	WATER COLUMN ≥ 150 mbar	LIGHT FASTNESS Note 6-7	WEATHER FASTNESS Note 6-7
200	₄⊳		A		UV
TENSILE STRENGTH ≈ 2200 N ¹   1300 N ²	ELONGATION ≈ 40 % ¹   30 % ²	WATER REPELLENCY Note 100	OIL/CHLORINE REPELLENCY Note 4	COATING Polyurethan [PU]	UV INDEX UPF 50+

Cardo a ATLAS"

DOPE DYED POLYESTER

WITH SOFT NON-WOVEN

POLYESTER BACKING

340 g/m² - 10.3 oz/yd2

MARINE FABRIC

OXFORD WEAVE




Grey - 500015 Black - 500016

#### FABRIC FEATURES

27	┥┝		80 8 80 8	->	₩
100% HIGH TECH POLYESTER	FABRIC WIDTH ≈ 1.60 cm	≈ 340 g/m² (10.3 oz/yd² )	WATER COLUMN ≥ 150 mbar	LIGHT FASTNESS Note 6-7	WEATHER FASTNESS Note 6-7
-10 10	∢⊳		Ä		UV)
TENSILE STRENGTH ≈ 2000 N ¹   1150 N ²	ELONGATION ≈ 40 % ¹   30 % ²	WATER REPELLENCY Note 100	OIL/CHLORINE REPELLENCY Note 4	COATING Polyurethan [PU]	UV INDEX UPF 50+

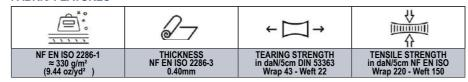
#### ATLAS GOLDEN RANGE DOPE DYED


PREMIUM POLYESTER MARINE FABRIC JACQUARD WEAVE 400 g/m2 - 11.8 oz/yd2



Blue - 500050 Black - 500053 Grey - 500051 Sand - 50052 White - 500049

#### FABRIC FEATURES







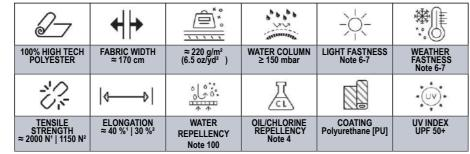
POLYESTER MARINE FABRIC OXFORD WEAVE 280 g/m² - 8.2 oz/yd2



POLYESTER MARINE FABRIC OXFORD WEAVE 220 g/m² - 6.5 oz/yd2

FABRIC FEATURES

Black - 500003 Grey - 500004 Blue - 500005





320 g/m² - 9.44 oz/yd²



## **OUTBOARD MOTOR COVERS**











Mesh Vent in vented motor cover





#10 zipper in full motor cover

**STORAGE COVER** *Custom fit, designed to fit your engine* 



SKU	MERCURY ENGINE - HALF COVER
M0000-S	VERADO V12 7.6L 500HP, 600HP (2021 onwards) NEW
M001-S	V10 5.7L 400HP (2023 onwards) NEW
M000-S	4 STROKE V8 4.6L 250 to 450HP & 200 to 300PRO XS VERADO S (2018 onwards)
M00-S	VERADO 6CYL 2.6L 250 to 400HP (2005 onwards)
M02-S	4 STR V6 3.4L 150R HP (RACING), 175 TO 225HP, 175PRO XS & SEAPRO (2018 onwards)
M05-S	VERADO 4CYL 1.7L 135HP, 150HP, 175HP, 200HP (2005 onwards)
M10-S	4 STROKE 4CYL 3.0L 135HP, 150HP, 150XS (2011 onwards)
M15-S	4 STROKE 4CYL 2.1L 75 to 115HP, 115 PRO XS (2014 onwards)
M20-S	4 STROKE 4CYL 995CC 40HP, 50HP, 60HP (2008 onwards)
M25-S	4 STROKE 3CYL 747CC 40HP (2008 onwards)
M30-S	4 STROKE 3CYL 526CC 25HP, 30HP (2007-2021)
M30A-S	4 STROKE 3CYL 500CC 25HP, 30HP (2022 onwards)
M35-S	4 STROKE 2CYL 333CC 15HP, 20HP (2018 onwards) 8HP, 9.9HP (2024 onwards)
M40-S	4 STROKE 2CYL 209CC 8HP, 9.9HP (2006-2023)
M45-S	4 STROKE 1CYL 123CC 4HP, 5HP,6HP (2012 onwards)
M50-S	4 STROKE 1CYL 85CC 2.5HP, 3.5HP (2007 onwards)

46



### **COVERS FOR MERCURY OUTBOARD MOTORS**







SKU	LEG	FULL COVER	SKU
M0000-20	20"	NEW	M15-20
M0000-25	25"	VERADO V12 7.6L	M15-25
M0000-30	30"	500HP, 600HP (2021 onwards)	M20-15
M0000-35	35"	(2021 01111110)	M20-20
M001-20	20"	V10 5.7L	M20-25
M001-25	25"	400HP (2023 onwards)	M25-15
M001-30	30"		M25-20
M000-20	20"	4 STROKE V8 4.6L	M30-15
M000-25	25"	250 to 450HP & 200 to 300PRO XS, VERADO S	
M000-30	30"	(2018 onwards)	M30-20
M00-20	20"	VERADO 6CYL 2.6L	M30A-18
M00-25	25"	250 to 400HP	M30A-20
M00-30	30"	(2005 onwards)	M35-15
M02-20	20"	4 STR V6 3.4L	M35-20
M02-25	25"	150R HP (RACING), 175 TO 225HP, 175PRO XS &	M35-25
M02-30	30"	SEAPRO (2018 onwards)	M40-15
M05-20	20"	VERADO 4CYL 1.7L	M40-20
M05-25	25"	135 to 200HP	M45-15
		(2005 onwards) 4 STR 4CYL 3.0L	M45-20
M10-20	20"	135HP, 150HP, 150XS	M50-15
M10-25	25"	(2011 onwards)	M50-20

M15-20	20"	4 STR 4CYL 2.1L 75HP to 115HP, 115PRO XS
M15-25	25"	(2014 onwards)
M20-15	15"	4 STR 4CYL 995CC
M20-20	20"	40HP, 50HP, 60HP
M20-25	25"	(2008 onwards)
M25-15	15"	4 STR 3CYL 747CC
M25-20	20"	40HP (2008 onwards)
M30-15	15"	4 STR 3CYL 526CC
M30-20	20"	25HP, 30HP (2007-2021)
M30A-15	15"	4 STR 3CYL 500CC
M30A-20	20"	25HP, 30HP (2022 onwards)
M35-15	15"	4 STR 2CYL 333CC
M35-20	20"	15HP, 20HP (2018 onwards)
M35-25	25"	8HP, 9.9HP (2024 onwards)
M40-15	15"	4 STR 2CYL 209CC
M40-20	20"	8HP, 9.9HP (2006-2023)
M45-15	15"	4 STR 1CYL 123CC
M45-20	20"	4 to 6HP (2012 onwards)
M50-15	15"	4 STR 1CYL 85CC
M50-20	20"	2.5HP, 3.5HP (2007 onwards)

SKU	MERCURY ENGINE - VENTED COVER	COLOUR
M0000-V	VERADO V12 7.6L 500HP, 600HP (2021 onwards) NEW	Black,White
M001-V	V10 5.7L 400HP (2023 onwards) NEW	Black,White
M000-V	4 STR V8 4.6L 250 to 450HP & 200 to 300PRO XS, VERADO S (2018 onwards)	Black,White
M00-V	VERADO 6CYL 2.6L 250HP to 400HP (2005 onwards)	Black,White
M02-V	4 STR V6 3.4L 150R HP (RACING), 175 TO 225HP, 175PRO XS & SEAPRO (2018 onwards)	Black,White
M05-V	VERADO 4CYL 1.7L 135HP, 150HP, 175HP, 200HP (2005 onwards)	Black
M10-V	4 STR 4CYL 3.0L 135HP, 150HP, 150XS (2011 onwards)	Black
M15-V	4 STR 4CYL 2.1L 75HP to 115HP, 115HP PRO XS (2014 onwards)	Black
M20-V	4 STR 4CYL 995CC 40HP, 50HP, 60HP (2008 onwards)	Black
M25-V	4 STR 3CYL 747CC 40HP (2008 onwards)	Black
M30-V	4 STR 3CYL 526CC 25HP, 30HP (2007-2021)	Black
M30A-V	4 STR 3CYL 500CC 25HP, 30HP (2022 onwards) NEW	Black
M35-V	4 STR 2CYL 333CC 15HP, 20HP (2018 onwards) 8HP, 9.9HP (2024 onwards)	Black
M40-V	4 STR 2CYL 209CC 8HP, 9.9HP W/LIFT HARNESS (2006-2023)	Black
M45-V	4 STR 1CYL 123CC 4HP, 5HP, 6HP W/LIFT HARNESS (2012 onwards)	Black
M50-V	4 STR 1CYL 85CC 2.5HP, 3.5HP W/LIFT HARNESS (2007 onwards)	Black
	Use W with the product SKU when ordering White Cover e.g. M0000-VW	



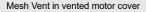




SILVER SOFT RANGE DOPE DYED POLYESTER CANVAS 340 g/m² - 10.3oz/yd²











#10 zipper in full motor cover

**STORAGE COVER** 

Custom fit, designed to fit your engine



SKU	YAMAHA ENGINE - HALF COVER
Y000-S	XTO V8 5.6L F425A (2018 onwards)
Y00-S	V8 5.3L F350A (2007 onwards)
Y05A-S	V6 4.3L F250, F300 (2021 onwards) & F350 (2024 onwards) NEW
Y05-S	V6 4.2L F225F, F250D, F300B (2010 - 2020)
Y06-S	V6 VMAX SHO 200HP TO 250HP (2022 - 2024) Black NEW
Y10-S	4CYL 2.8L F150D, F175A, F200F (2015-2022)
Y10A-S	4CYL 2.8L F150D, F175A, F200F (2023 onwards) NEW
Y20-S	4CYL 1.8L F115B, F130A (2015 onwards)
Y24-S	4CYL 1.8L F75D, F90C, F100F, VMAX 90 (2017 onwards)
Y25-S	4CYL 996CC F50H, F60F, F70A (2010 to mid 2025)
Y25A-S	F50, F60, F70 (mid 2025 onwards) 🔃
Y30-S	3CYL 747CC F30B, F40F (2009 onwards)
Y35A-S	2CYL 432CC F25G, F25C (2017 onwards) & F15C, F20B (2023 onwards)
Y35-S	2CYL 498CC F25D (2010-2016)
Y40-S	2CYL 362CC F15C, F20B (2007-2022)
Y45-S	2CYL 212CC F8F, F9.9J (2013 onwards)
Y50-S	1CYL 139CC F4B, F5A, F6C (2010 onwards)
Y55-S	1CYL 72CC F2.5B (2015 onwards)



### **COVERS FOR YAMAHA OUTBOARD MOTORS**





SKU	YAMAHA ENGINE - VENTED COVER	COLOUR
Y000-V	XTO V8 5.6L F425A (2018 onwards)	Grey, White
Y00-V	V8 5.3L F350A (2007 onwards)	Grey, White
Y05A-V	V6 4.3L F250, F300 (2021 onwards) & F350 (2024 onwards)	Grey, White
Y05-V	V6 4.2L F225F, F250D, F300B (2010 - 2020)	Grey
Y06-V	V6 VMAX SHO 200HP TO 250HP (2022 - 2024) 🔃	Black
Y10-V	4CYL 2.8L F150D, F175A, F200F (2015-2022)	Grey, White
Y10A-V	4CYL 2.8L F150D, F175A, F200F (2023 onwards) NEW	Grey, White
Y20-V	4CYL 1.8L F115B, F130A (2015 onwards)	Grey, White
Y24-V	4CYL 1.8L F75D, F90C, F100F, VMAX 90 (2017 onwards)	Grey, White
Y25-V	4CYL 996CC F50H, F60F, F70A (2010 to mid 2025)	Grey, White
Y25A-V	F50, F60, F70 (mid 2025 onwards) <b>NEW</b>	Grey, White
Y30-V	3CYL 747CC F30B, F40F (2009 onwards)	Grey
Y35A-V	2CYL 432CC F25G, F25C (2017 onwards) & F15C, F20B (2023 onwards)	Grey
Y35-V	2 CYL 498CC F25D (2010-2016)	Grey
Y40-V	2CYL 362CC F15C, F20B (2007-2022)	Grey
Y45-V	2CYL 212CC F8F, F9.9J W/LIFT HARNESS (2013 onwards)	Grey
Y50-V	1CYL 139CC F4B, F5A, F6C W/LIFT HARNESS (2010 onwards)	Grey
Y55-V	1CYL 72CC F2.5B W/LIFT HARNESS (2015 onwards)	Grey
	Use W with the product SKU when ordering White Cover e.g. Y000-VW	
-		













Mesh Vent in vented motor cover





#10 zipper in full motor cover



SKU	SUZUKI ENGINE - HALF COVER
S000-S	V6 4.4L DF350A, DF325A, DF300B (2017 onwards)
S00-S	V6 4.0L DF250AP, DF300AP (2012 onwards)
S05-S	V6 3.6L DF200, DF225, DF250 (2003 onwards)
S06-S	4CYL 2.8L DF150AP, DF175AP, DF200AP (2014 onwards)
S10-S	4CYL 2.8L DF150, DF175 (2005 onwards)
S15-S	4CYL 2.0L DF115A, DF140A (2012-2020) DF100A (2012-2022)
S15A-S	4 CYL 2.0L DF115BG DF140BG (2021 onwards) NEW
S20-S	4CYL 1.5L DF70A, DF80A, DF90A (2008 onwards)
S25-S	3CYL DF40A, DF50A, DF60A (2010 onwards)
S30-S	3CYL DF25A, DF30A (2014 onwards)
S35-S	2CYL 327CC DF15A, DF20A (2012 onwards)
S40-S	1CYL 208CC DF8A, DF9.9A (2010 onwards)
S45-S	1CYL 138CC DF4A, DF5A, DF6A (2002 onwards)
S50-S	1CYL 68CC DF2.5 (2006 onwards)

50



### **COVERS FOR SUZUKI OUTBOARD MOTORS**



SKU	LEG	FULL COVER				
S000-25	25"	V6 4.4L DF350A, DF325A, DF300B (2017 onwards)				
S000-30	30"		SKU	LEG	FULL COVER	
S00-25	25"	V6 4.0L	S20-20	20"	4CYL 1.5L DF70A, DF80A, DF90A	
S00-30	30"	DF250AP, DF300AP (2012 onwards)	S20-25	25"	(2008 onwards)	
S05-25	25"	V6 3.6L	S25-20	20"	3CYL DF40A. DF50A. DF60A	
S05-30	30"	<ul> <li>DF200, DF225, DF250 (2003 onwards)</li> </ul>	S25-25	25"	(2010 onwards)	
S06-25	25"	4CYL 2.8L	S30-15	15"	3CYL DF25A, DF30A	
S06-30	30"	<ul> <li>DF150AP, DF175AP, DF200AP (2014 onwards)</li> </ul>	S30-20	20"	(2014 onwards)	
S10-20	20"	4CYL 2.8L - DF150, DF175 (2005 onwards)	S35-15	15"	2CYL 327CC	
S10-25	25"		S35-20	20"	DF15A, DF20A (2012 onwards)	
S15-20	20"	4CYL 2.0L	S40-15	15"	1CYL 208CC	
515-20	20	DF115A, DF140A	S40-20	20"	DF8A, DF9.9A (2010 onwards)	
S15-25	25"	(2012-2020) DF100A (2012-2022)	S45-15	15"	1CYL 138CC	
S15A-20	20"	4 CYL 2.0L NEW	S45-20	20"	DF4A, DF5A, DF6A (2002 onwards)	
S15A-25	25"	- DF100C, DF115BG	S50-15	15"	1CYL 68CC	
0104 20	20	DF140BG (2021 onwards)			DF2.5 (2006 onwards)	

SKU	SUZUKI ENGINE - VENTED COVER	COLOUR
S000-V	V6 4.4L DF350A, DF325A, DF300B (2017 onwards)	Black,White
S00-V	V6 4.0L DF250AP, DF300AP (2012 onwards)	Black,White
S05-V	V6 3.6L DF200, DF225, DF250 (2003 onwards)	Black,White
S06-V	4CYL 2.8L DF150AP, DF175AP, DF200AP (2014 onwards)	Black,White
S10-V	4CYL 2.8L DF150, DF175 (2005 onwards)	Black
S15-V	4 CYL 2.0L DF115A, DF140A (2012-2020) DF100A (2012-2022)	Black,White
S15A-V	4 CYL 2.0L DF115BG DF140BG (2021 onwards) NEW	Black,White
S20-V	4CYL 1.5L DF70A, DF80A, DF90A (2008 onwards)	Black,White
S25-V	3CYL DF40A, DF50A, DF60A (2010 onwards)	Black,White
S30-V	3CYL DF25A, DF30A (2014 onwards)	Black,White
S35-V	2CYL 327CC DF15A, DF20A (2012 onwards)	Black,White
S40-V	1CYL 208CC DF8A, DF9.9A W/LIFT HARNESS (2010 onwards)	Black
S45-V	1CYL 138CC DF4A, DF5A, DF6A W/LIFT HARNESS (2002 onwards)	Black,White
S50-V	1CYL 68CC DF2.5 W/LIFT HARNESS (2006 onwards)	Black
	Use W with the product SKU when ordering White Cover e.g. S000-V	w







SILVER SOFT RANGE DOPE DYED POLYESTER CANVAS 340 g/m² - 10.3oz/yd² SAM ATLAS





Mesh Vent in vented motor cover





**STORAGE COVER** 

*Custom fit, designed to fit your engine* 



SKU	HONDA ENGINE - HALF COVER
H000-S	V8 4.9L BF300, BF350 (2024 onwards) NEW
H00-S	V6 3.6L BF250 (2011-2018)
H00A-S	V6 3.6L BF175, BF200, BF225, BF250 (2019 onwards) NEW
H05-S	V6 3.5L BF175, BF200, BF225 (2010 onwards)
H10-S	4CYL 2.3L BF115, BF135, BF150 (2010-2021)
H10A-S	4CYL 2.3L BF115, BF135, BF140, BF150 (2022 onwards) NEW
H15-S	4CYL 1.5L BF75, BF80, BF90, BF100 (2014 onwards)
H20-S	3CYL 1L BF60 (2009) BFP60 (2009 onwards)
H25-S	3CYL 808CC BF40, BF50 (2017 onwards)
H30-S	3CYL 552CC BF25, BF30 (2002 onwards)
H35-S	2CYL 350CC BF15, BF20 (2002 onwards)
H40-S	2CYL 222CC BF8, BF9.9, BF10 (2000 onwards)
H45-S	1CYL 127CC BF4, BF5, BF6 (2016 onwards)
H50-S	1CYL 57CC BF2.3 (2014 onwards)



### **COVERS FOR HONDA OUTBOARD MOTORS**



SKU	LEG	FULL COVER	
1000-20	20"	V8 4.9L	
1000-25	25"	BF300, BF350 (2024 onwards)	
100-20	20"		
100-25	25"	<b>V6 3.6L</b> BF250 (2011-2018)	
100-30	30"		
100A-20	20"	V6 3.6L	
100A-25	25"	<ul> <li>BF175, BF200,</li> <li>BF225, BF250</li> </ul>	
100A-30	30"	(2019 onwards)	
105-20	20"	V6 3.5L	
105-25	25"	BF175, BF200, BF225	
105-30	30"	(2010 onwards)	
110-20	20"	4CYL 2.3L BF115, BF135, BF150	
110-25	25"	(2010-2021)	
110A-20	20"	4CYL 2.3L NEW BF115, BF135, BF140,	
110A-25	25"	BF150 (2022 onwards)	

SKU	LEG	FULL COVER
H15-20	20"	4CYL 1.5L
H15-25	25"	BF75, BF80, BF90, BF100 (2014 onwards)
H20-20	20"	3CYL 1L
H20-25	25"	BF60 (2009) BFP60 (2009 onwards)
H25-20	20"	3CYL 808CC
H25-25	25"	BF40, BF50 (2017 onward
H30-15	15"	3CYL 552CC
H30-20	20"	BF25, BF30 (2002 onwards)
H35-15	15"	2CYL 350CC
H35-20	20"	BF15, BF20
H35-25	25"	(2002 onwards)
H40-15	15"	2CYL 222CC
H40-20	20"	BF8, BF9.9, BF10 (2000 onwards)
H45-15	15"	1CYL 127CC
H45-20	20"	BF4, BF5, BF6 (2016 onwards)
H50-15	15"	1CYL 57CC
H50-20	20"	BF2.3 (2014 onwards)

SKU	HONDA ENGINE - VENTED COVER	COLOUR
H000-V	V8 4.9L BF300, BF350 (2024 onwards) NEW Grey,	
H00-V	V6 3.6L BF250 (2011-2018)	Grey
H00A-V	V6 3.6L BF175, BF200, BF225, BF250 (2019 onwards)	Grey, White
H05-V	V6 3.5L BF175, BF200, BF225 (2010 onwards)	Grey
H10-V	4CYL 2.3L BF115, BF135, BF150 (2010-2021)	Grey
H10A-V	4CYL 2.3L BF115, BF135, BF140, BF150 (2022 onwards) NEW	Grey, White
H15-V	4CYL 1.5L BF75, BF80, BF90, BF100 (2014 onwards)	Grey
H20-V	3CYL 1L BF60 (2009) BFP60 (2009 onwards)	Grey
H25-V	3CYL 808CC BF40, BF50 (2017 onwards)	Grey
H30-V	3CYL 552CC BF25, BF30 (2002 onwards)	Grey
H35-V	2CYL 350CC BF15, BF20 (2002 onwards)	Grey
H40-V	2CYL 222CC BF8, BF9.9, BF10 (2000 onwards)	Grey
H45-V	1CYL 127CC BF4, BF5, BF6 (2016 onwards)	Grey
H50-V	1CYL 57CC BF2.3 (2014 onwards)	Grey
	Use W with the product SKU when ordering White Cover e.g. H	00A-VW







SILVER SOFT RANGE DOPE DYED POLYESTER CANVAS 340 g/m² - 10.3oz/yd²





Mesh Vent in vented motor cover





#10 zipper in full motor cover

**STORAGE COVER** *Custom fit, designed to fit your engine* 



SKU	TOHATSU ENGINE - HALF COVER	
T15-S	MFS75A, MFS90A MFS100A, MFS115A, MFS140A (2020 onwards)	
T20-S	MFS40A, MFS50A, MFS60A (2020 onwards)	
T25-S	MFS25D, MFS30D (2022 onwards)	
T30-S	MFS15E, MFS20E (2018 onwards)	
T35-S	MFS8B, MFS9.8B (2016 onwards)	
T35A-S	MFS9.8CEFS, MF9.9CY (2024 onwards) NEW	
T40-S	MFS4D, MFS5D, MFS6D (2020 onwards)	
T45-S	MFS2.5C, MFS3.5C (2006 onwards)	



### **COVERS FOR TOHATSU OUTBOARD MOTORS**



#### **VENTED COVER** Designed to stay on when motoring

NEW

SKU	LEG	TOHATSU ENGINE - FULL COVER	
15-20	20"	MFS75A, MFS90A MFS100A, MFS115A, MFS140A (2020 onwards)	
15-25	25"		
20-15	15"	MFS40A, MFS50A, MFS60A (2020 onwards)	
20-20	20"		
25-15	15"	MESSED MESSOD (2022 onwords)	
25-20	20"	MFS25D, MFS30D (2022 onwards)	
30-15	15"	MESIEE MESOE (2018 opwords)	
30-20	20"	MFS15E, MFS20E (2018 onwards)	
35-15	15"		
35-20	20"	MFS8B, MFS9.8B (2016 onwards)	
35-25	25"		
35A-15	15"	MFS9.8CEFS, MF9.9CY (2024 onwards) NEW	
35A-20	20"	MFS9.8CEFS, MF9.9CY (2024 onwards) NEW	
40-15	15"		
40-20	20"	MFS4D, MFS5D, MFS6D (2020 onwards)	
40-25	25"		
45-15	15"	MFS2.5C, MFS3.5C (2006 onwards)	
45-20	20"		

SKU	TOHATSU ENGINE - VENTED COVER	COLOUR	
T15-V	MFS75A, MFS90A MFS100A, MFS115A, MFS140A (2020 onwards) Grey, White		
T20-V	MFS40A, MFS50A, MFS60A (2020 onwards) Grey, White		
T25-V	MFS25D, MFS30D (2022 onwards)	Grey, White	
T30-V	MFS15E, MFS20E (2018 onwards)	Grey	
T35-V	MFS8B, MFS9.8B (2016 onwards)	Grey	
T35A-V	MFS9.8CEFS, MF9.9CY (2024 onwards)	Grey, White <b>NEW</b>	
T40-V	MFS4D, MFS5D, MFS6D (2020 onwards)	Grey	
T45-V	MFS2.5C, MFS3.5C (2006 onwards)	Grey	
	Use W with the product SKU when ordering White Cover e.g. T15-	vw	

















#10 zipper in full motor cover



SKU	EVINRUDE ENGINE - HALF COVER
E00-S	G2 V6 3.4L 225HP, 250HP, 300HP, 200H.O, 225H.O, 250H.O (2014 onwards)
E02-S	G2 V6 2.7L 150HP, 175HP, 200HP, 150H.O (2016 onwards)
E05-S	E-TEC V6 3.3L 225HP to 300HP, 200H.O to 250H.O (2005-2016)
E10-S	V6 2.6L 150HP, 175HP, 200HP, 135H.O, 150H.O (2004 onwards)
E15-S	E-TEC V4 1.7L 115HP, 130HP, 90H.O (2005 onwards)
E20-S	E-TEC 3CYL 75HP, 90HP, 60H.O (2003 onwards)
E25-S	E-TEC 2CYL 40HP, 50HP, 60HP (2003 onwards)
E30-S	E-TEC 2CYL 25HP, 30HP, 15H.O (2009 onwards)

56



### **COVERS FOR EVINRUDE OUTBOARD MOTORS**



SKU	LEG	FULL COVER	
E00-20	20"	G2 V6 3.4L 225HP. 250HP. 300HP.	
E00-25	25"	200H.O, 225H.O,	
E00-30	30"	<ul> <li>250H.O (2014 onwards)</li> </ul>	
E02-20	20"	G2 V6 2.7L 150HP, 175HP, 200HP,	
E02-25	25"	150H.O (2016 onwards)	
E05-20	20"	E-TEC V6 3.3L	
E05-25	25"	225HP, 250HP, 300HP, 200H.O, 225H.O,	
E05-30	30"	250H.O (2005-2016)	

SKU	LEG	FULL COVER
E10-20	20"	V6 2.6L 150HP. 175HP. 200HP.
E10-25	25"	135H.O, 150H.O (2004 onwards)
E15-20	20"	E-TEC V4 1.7L 115HP. 130HP. 90H.O
E15-25	25"	(2005 onwards)
E20-20	20"	E-TEC 3 CYL 75HP. 90HP. 60H.O
E20-25	25"	(2003 onwards)
E25-20	20"	E-TEC 2CYL 40HP to 60HP (2003 onwards)
E30-15	15"	E-TEC 2 CYL 25HP. 30HP. 15H.O
E30-20	20"	(2009 onwards)

SKU	EVINRUDE ENGINE - VENTED COVER
E00-V	G2 V6 3.4L 225HP, 250HP, 300HP, 200H.O, 225H.O, 250H.O (2014 onwards)
E02-V	G2 V6 2.7L 150HP, 175HP, 200HP, 150H.O (2016 onwards)
E05-V	E-TEC V6 3.3L 225HP to 300HP, 200H.O to 250H.O (2005-2016)
E10-V	V6 2.6L 150HP, 175HP, 200HP, 135H.O, 150H.O (2004 onwards)
E15-V	E-TEC V4 1.7L 115HP, 130HP, 90H.O (2005 onwards)
E20-V	E-TEC 3CYL 75HP, 90HP, 60H.O (2003 onwards)
E25-V	E-TEC 2CYL 40HP, 50HP, 60HP (2003 onwards)

### **UNIVERSAL MOTOR COVERS**







Reinforced top-stitched seams. to ensure tight fit






### UNIVERSAL HALF OUTBOARD MOTOR COVER

### UNIVERSAL FULL OUTBOARD MOTOR COVER



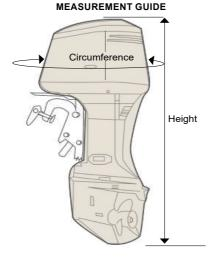
DOPE DYED POLYESTER CANVAS 340 g/m² - 10.3oz/yd²



- Soft felt lining for superior protection.
  Zip up leg section with draw string to ensure tight fit.
  9 sizes to suit 2 & 4 stroke engines.
- Reinforced top stitched seams.

sкu	FITS ENGINE SIZES	CIRCUMFERENCE	HEIGH
MA 075 - 1	UP TO 3.5HP	1260mm	980mm
MA 075 - 2	3.5 - 6HP	1400mm	1100mm
MA 075 - 3	8 - 20HP	1500mm	1250mm
MA 075 - 4	9.9 - 30HP	1650mm	1370mm
MA 075 - 5	25 - 60HP	1800mm	1440mm
MA 075 - 6	40 - 100HP	2000mm	1700mm
MA 075 - 7	70 - 150HP	2260mm	1900mm
MA 075 - 8	135 - 250HP	2485mm	1970mm
MA 075 - 9	200 - 300HP	2540mm	1980mm
MA 075 - 9L	200 - 300HP	2540mm	2100mm
*COLOUR SK	J REQUIRED WH	EN ORDERING e.g MA	075-1 <b>BK</b>

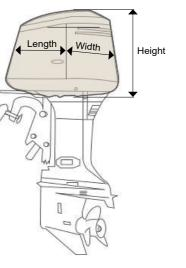


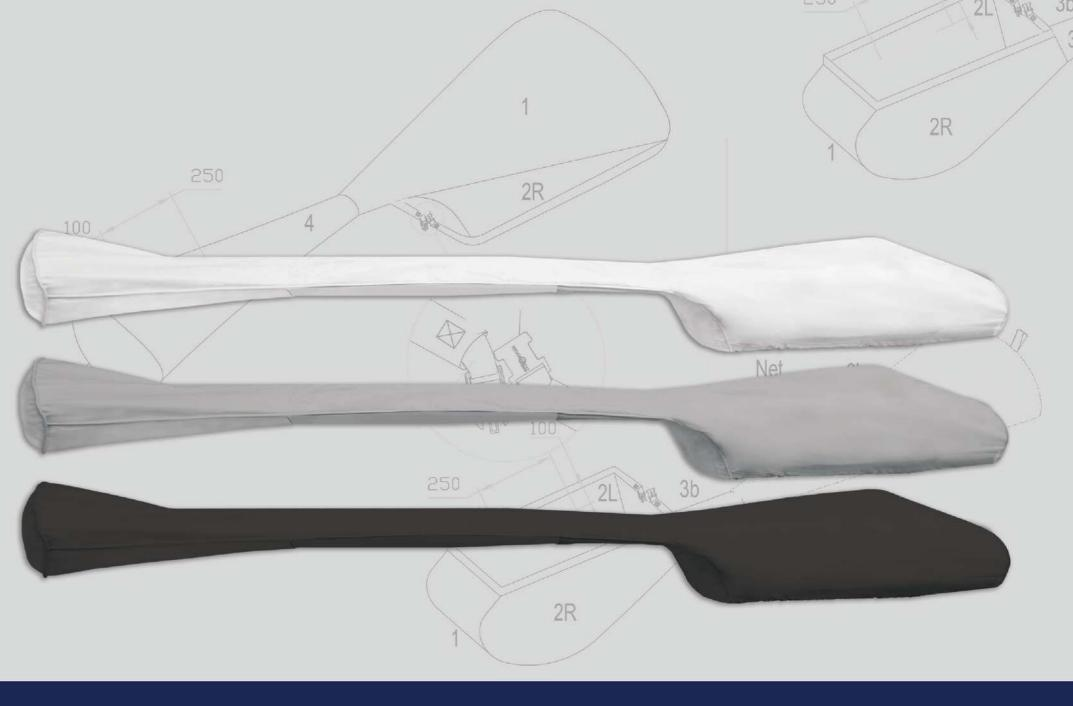


- Soft felt lining for superior protection

- Draw string to ensure tight fit.
- 6 sizes to suit 2 & 4 stroke engines.
- Reinforced top stitched seams.

SKU	ENGINE SIZE	LENGTH	WIDTH	HEIGHT
MA 074 - 1	UP TO 15HP	520mm	270mm	320mm
MA 074 - 2	15 - 30HP	560mm	300mm	400mm
MA 074 - 3	30 - 60hp	620mm	360mm	490mm
MA 074 - 4	60 - 100hp	680mm	400mm	530mm
MA 074 - 5	100 - 150hp	740mm	460mm	580mm
MA 074 - 6	175 - 250hp	820mm	500mm	600mm





## **TROLLING MOTOR COVERS**



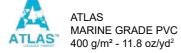


### **COVER FOR MINN KOTA TROLLING MOTORS**

- Robust Construction: Made from heavy-duty, marine-grade PVC fabric.
   Enhanced Ventilation: Mesh underside promotes excellent air circulation and efficient water drainage.
- Easy Installation: Features an elasticised hem, buckle and marine-grade nylon zipper.

SKU	MOTOR	SHAFT
TMK 01S-054		54"
TMK 01S-060	DIDTIDE	60"
TMK 01S-072	RIPTIDE TERROVA	72"
TMK 01S-087	TENNOVA	87"
TMK 01S-100		100"
TMK 02S-048	RIPTIDE	48"
TMK 02S-054	POWERDRIVE	54"
TMK 09S-045		45"
TMK 09S-052	ULTREX	52"
TMK 09S-060		60"
TMK 13S-060	RIPTIDE	60"
TMK 13S-072	ULTERRA	72"
TMK 14S-060		60"
TMK 14S-072	RIPTIDE INSTINCT QUEST	72"
TMK 14S-087	QUEST	87"
TMK 14S-100	QUEUT	100"

SKU	MOTOR	SHAFT
TMK 15S-060		60"
TMK 15S-072	RIPTIDE TERROVA QUEST	72"
TMK 15S-087		87"
TMK 15S-100		100"
Use W with the product SKU when ordering White Cover e.g. TMK 01S-054W Use G with the product SKU when ordering Gray Cover e.g. TMK 01S-054G Use BK with the product SKU when ordering Black Cover e.g. TMK 01S-054BK		













### **TROLLING MOTOR COVERS**



### **COVER FOR MOTOR GUIDE TROLLING MOTORS**

 Robust Construction: Made from heavy-duty, marine-grade PVC fabric.
 Enhanced Ventilation: Mesh underside promotes excellent air circulation and efficient water drainage. - Easy Installation: Features an elasticised hem, buckle and marine-grade nylon zipper.



ATLAS MARINE GRADE PVC 400 g/m² - 11.8 oz/yd²



SKU	MOTOR RANGE	SHAF
G 01S-036-F01	XI3 FW 55LB	- 36"
G 01S-036-S01	XI3 SW 55LB	- 30
G 01S-048-F01	XI3 WIRELESS FW 45LB	
G 01S-048-F02	XI3 WIRELESS FW 55LB	
G 01S-048-F03	XI3 WIRELESS EW 68LB	_
G 01S-048-F04	XI5 WIRELESS FW 105LB	48"
G 01S-048-F05	XI5 WIRELESS FW 55LB	_
G 01S-048-S01	XI3 WIRELESS SW 55LB	
G 01S-048-S02	XI3 WIRELESS SW 80LB	
G 01S-054-F01	XI3 WIRELESS FW 55LB	_
G 01S-054-F02	XI3 WIRELESS FW 70LB	
G 01S-054-F03	XI3 WIRELESS FW 105LB	_
G 01S-054-F04	XI5 WIRELESS FW 55LB	- 54"
G 01S-054-F05	XI5 WIRELESS FW 80LB	- 34
G 01S-054-S01	XI3 WIRELESS SW 55LB	_
G 01S-054-S02	XI3 WIRELESS SW 70LB	
G 01S-054-S03	XI5 WIRELESS SW 55LB	

SKU	MOTOR RANGE	SHAFT
TMG 01S-060-F01	XI3 WIRELESS FW 55LB	
TMG 01S-060-F02	XI3 WIRELESS FW 70LB	
TMG 01S-060-F03	XI5 WIRELESS FW 105LB	
TMG 01S-060-F04	XI5 WIRELESS FW 80LB	60"
TMG 01S-060-S01	XI3 WIRELESS SW 70LB	-
TMG 01S-060-S02	XI5 WIRELESS SW 105LB	
TMG 01S-060-S03	XI5 WIRELESS SW 80LB	
TMG 01S-072-F01	XI5 WIRELESS FW 105LB	_
TMG 01S-072-F02	XI5 WIRELESS FW 80LB	72"
TMG 01S-072-S01	XI5 WIRELESS SW 105LB	. 12
TMG 01S-072-S02	XI5 WIRELESS SW 80LB	
TMG 02S-045-F01	TOUR 109LB	45"
TMG 02S-045-F02	TOUR 82LB	40
Use W with the product SKU when ordering White Cover e.g. TMG 01S-036W Use G with the product SKU when ordering Gray Cover e.g. TMG 01S-036G Use BK with the product SKU when ordering Black Cover e.g. TMG 01S-036BK		



### **TROLLING MOTOR COVERS**





### **COVER FOR GARMIN TROLLING MOTORS**

- Robust Construction: Made from heavy-duty, marine-grade PVC fabric.
   Enhanced Ventilation: Mesh underside promotes excellent air circulation and efficient water drainage.
- Easy Installation: Features an elasticised hem, buckle and marine-grade nylon zipper.

ZA	ATLAS	3
	MARINE GRADE PVC	
ATLAS"	400 g/m ² - 11.8 oz/yd ²	(B



SKU	MOTOR RANGE	SHAFT LENGTH
TG 01S-063		63"
TG 01S-075	FORCE KRAKEN	75"
TG 01S-090		90"
TG 02S-050	FORCE	50"
TG 02S-057	FORCE	57"

Use W with the product SKU when ordering White Cover e.g. TG 01S-063W Use G with the product SKU when ordering Gray Cover e.g. TG 01S-063G









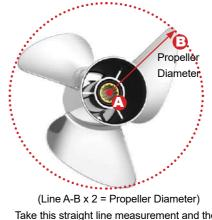






### **PROPELLER COVERS**

SKU	PROPELLER DIAMETER
MA 048-5	200mm (7.8")
MA 048-4	260mm (10")
MA 048-3	320mm (12.5")
MA 048-2	360mm (14.3")
MA 048-1	410mm (16")
MA 048-0	435mm (17") Dual/Twin Propeller



Take this straight line measurement and then double it to arrive at the Propeller diameter

- Heavy duty UV polyester materials.
- Padded lining fabric with 1/4" closed cell foam.
- Shaped closure with press studs (no drawstring).
- Heavy stitching and excellent workmanship.
- Durable polyester webbing handle
- (for easy transport and storage when removed from the motor).
- Non-skid interior design to prevent slippage or twisting while in transit.
- High visible red safety colour for trailering.

### **OUTBOARD MOTOR CARRY BAG**









Fits most portable outboard engines up to 30kg



- Constructed from a premium woven dope dyed polyester fabric with protective soft felt inner lining.
- Breathable & water resistant fabric.
- Adjustable heavy duty carry straps are designed to wrap around motor shaft and cowling for maximum security when carrying.
- Dual size 10# zippers allow easy access to motor carry handle.



SKU	DESCRIPTION
MA 088	Outboard motor carry bag

## RUBBER SCREW 100137 BACK PLATE MAZ RUBE 310019 ST6.3X25m 310026 310019 ST6.3X25mm

## **PEDESTALS & SWIVELS**

### **SWIVELS**











Seat slides

To remove the seat simply push the release clip up and push the back of the seat forward.

smoothly on to base.



QUICK CONNECT 360° TITAN SWIVEL IS UNOBTRUSIVE AND OFFERS A TRUE REMOVABLE SEAT OPTION

### **PEDESTAL SLIDER** WITH 8 POSITIONS LOCK SWIVEL

- The boat seat Pedestal Slider with Swivel allows for smooth forward and backward seat adjustment and enables full 360-degree rotation.
- Featuring an 8-position locking system, it ensures secure and stable seating.
- Constructed from high-quality marine-grade aluminum, this slider is built for durability and resistance to harsh marine conditions.
- Compatible with most heavy-duty boat seat pedestals, its an ideal upgrade for enhanced functionality and long-lasting performance.

SKU	DESCRIPTION
MA 763	Pedestal Slider - 8 positions lock swivel

### **TITAN SWIVELS**

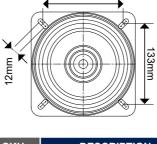
- A new alternative to 'metal seat clamps'. The titan swivel comprises of two parts: the base which locks onto the bench using rubber anchors and the top which attaches to the seat.
- Swivel and base diagonal measurement 7" (177mm).
- Moulded with tough
- self-lubricating polymers.
- SKU DESCRIPTION
- MA 765 1 Titan Swivel (complete kit)
- MA 765 2 Titan Swivel top & base only
- MA 765 3 Titan Swivel base only
- MA 765 4 Titan anchors (set of 4)

### **METAL SWIVELS**

- 7" (177mm) diagonal. - Suits most standard seats and pedestals. - Black EDC coated steel protects
- against corrosion.
- SKU DESCRIPTION MA 760 Metal Swivel

# ALUMINIUM





SKU	DESCRIPTION
MA 762	8 position lock Aluminium swivel
MA 761	Aluminium swivel



### SOCKET PEDESTALS





### **ECONOMY PEDESTALS**

### **FIXED PEDESTALS**

- Swivel top. - Top and base diagonal measurement 7" (177mm). - Aluminium tube diameter - Ø76mm. - Suitable for most standard seats.

SKU	PEDESTAL HEIGHT
MA 769-1	7" (178mm)
MA 769-2	13" (330mm)

- Aluminium anodised shaft - Ø75mm.

- Powder coated aluminium casted base - Ø230mm.

- Reinforced nylon swivel top.

SKU	PEDESTAL HEIGHT
MA 772-0	183mm
MA 772-1	330mm
MA 772-2	450mm
MA 772-3	610mm





### ADJUSTABLE PEDESTALS

SKU	PEDESTAL HEIGHT
MA 773-1	365 - 500mm
MA 773-2	450 - 635mm

Aluminium anodised shaft Ø75mm / Ø60mm.
Powder coated aluminium casted base - Ø230mm.
Reinforced nylon swivel top.





### PEDESTALS



### WAVERIDER PEDESTALS

SKU	PEDESTAL HEIGHT
MA 774-1	340 - 450mm
MA 774-2	500 - 630mm
MA 774-3	580 - 710mm

The Waverider pedestal is the ultimate in convenience and comfort. Being gas powered, it allows easy adjustment of the seat height for each individual. Additionally, it acts as a shock absorber to smooth out the ride in rough seas.

- Gas operated.

- Aluminium anodised shaft Ø75mm / Ø65mm.
- Powder coated aluminium casted base Ø230mm.

- Reinforced nylon swivel top.





### DOME BASE WAVERIDER PEDESTALS

### DOME BASE PEDESTALS

- Sold as a complete unit.
- Gas operated.
- Aluminium anodised shaft Ø75mm / Ø65 mm.
- Reinforced nylon swivel top.
- Reinforced nylon socket base.

SKU	PEDESTAL HEIGHT
MA 778-1	370 - 450mm
MA 778-2	500 - 630mm
MA 778-3	580 - 710mm
21070	Socket Base

- Sold as a complete unit.
- Aluminium anodised shaft - Ø60mm.
- Reinforced nylon swivel top.
- Reiniorceu nyion swiver lop.

- Reinforced nylon swivel top.
   Reinforced nylon socket base.

SKU	PEDESTAL HEIGHT
MA 779-1	390mm
MA 779-2	510mm
MA 779-3	670mm
21070	Socket Base



### SOCKET PEDESTALS



### FLAT BASE WAVERIDER PEDESTALS

- Sold as a complete unit. - Gas operated. - Aluminium anodised shaft - Ø75mm / Ø65 mm. - Reinforced nylon swivel top. - Reinforced nylon socket base.



SKU	PEDESTAL HEIGHT
MA 776-1	310 - 390mm
MA 776-2	440 - 570mm
MA 776-3	520 - 650mm
21070	Socket Base

### FLAT BASE PEDESTALS

- Sold as a complete unit.
- Aluminium anodised shaft Ø60mm.
- Reinforced nylon swivel top.
- Reinforced nylon socket base.

#### ANODISED ALUMINIUM BASE



SKU	PEDESTAL HEIGHT
MA 777-1	330mm
MA 777-2	450mm
MA 777-3	610mm
21070	Socket Base





SKU	PEDESTAL HEIGHT	
MA 800-1	Boat Seat Box (H415mm x L440mm x W440mm) with Hatch	
MA 800-2	Boat Seat Box (H415mm x L440mm x W440mm) with 5 Shelves & Small Tackle Boxes	
MA 801-1	Boat Seat Box (H520mm x L440mm x W440mm) with Hatch	
MA 801-2	Boat Seat Box (H520mm x L440mm x W440mm) with 5 Shelves & Small Tackle Boxes	
MA 802-1	Hatch Box (H374mm x W272mm x D287mm) with 5 Shelves & Small Tackle Boxes	
MA 802-2	Hatch Box (H272mm x W374mm x D287mm) with 3 Shelves & Large Tackle Boxes	
MA 802-3	Hatch Storage Box (H374mm x W272mm x D287mm)	
MA 803-1	Hatch Door & Frame (H374mm x W272mm x D40mm)	
MA 804-1	Fishing Tackle Box with Clear Lid - Small (H52mm x W186mm x D258mm)	
MA 804-2	Fishing Tackle Box with Clear Lid - Large (H59mm x W286mm x D258mm)	

- Reinforced hatch door and lock for added strength and durability.
- Both sizes include a watertight floor for added protection.
- Hatch Boxes with 3 or 5 Tackle Boxes, Hatch Storage Box, Hatch Door &
- Frame and both sizes of Tackle Boxes are also available for individual purchase.
- Boat Seat Box can accommodate large, heavy duty seat slides, seat swivels and captains chairs.

## **BOAT SEATS**





#### SKIPPER DELUXE HIGH BACK SEATS



ATLAS NAUTI-LUX ATLAS" PREMIUM GRADE FAB 791 g/m² - 23.4 oz/yd² PREMIUM GRADE FABRIC

SKU	DESCRIPTION	COLOUR
MA 708-10	Skipper Deluxe High Back Folding Seat	White
MA 708-13	Skipper Deluxe High Back Folding Seat	Beige
MA 708-31	Skipper Deluxe High Back Folding Seat	Blue/White
MA 708-32	Skipper Deluxe High Back Folding Seat	Grey/White
MA 708-42	Skipper Deluxe High Back Folding Seat	Black/Grey
MA 708-43	Skipper Deluxe High Back Folding Seat	Black

The top-of-the-range Oceansouth Skipper Deluxe High Back Folding Boat Seat offers the perfect blend of durability, comfort and style for your boating and fishing adventures.

Built with a strong, marine-grade nylon frame, this seat is designed to endure harsh marine conditions while providing lasting support. The high backrest offers excellent lumbar support, while the thick moulded foam padding on both the seat and backrest ensures superior cushioning, making long hours on the water more comfortable.

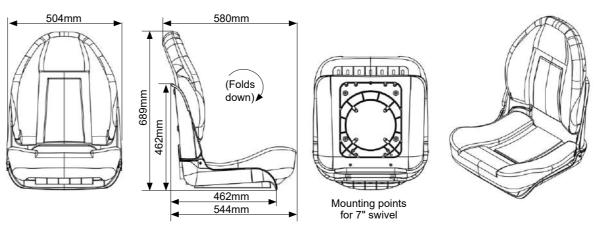
Upholstered in premium NAUTI-LUX by Atlas UV-resistant marine-grade fabric, the seat is designed to withstand sun exposure, saltwater and wear, maintaining its appearance and functionality over time. The practical fold-down design allows for easy storage, while the UV-treated polymer shell enhances longevity.

Compatible with all Oceansouth pedestals, most other brand pedestals and standard 7" swivels, this seat is a versatile choice for a wide range of boat setups. Available in a variety of colour combinations, it allows you to personalise your boat's interior while enjoying exceptional comfort and support.

With its premium materials, supportive design and functional versatility, the Oceansouth Skipper Deluxe High Back Folding Boat Seat is a stylish and practical upgrade, ensuring maximum durability and relaxation for your time on the water.







- High Back Design: Offers excellent support and comfort, ideal for extended use on the water.
- Premium Marine-Grade NAUTI-LUX Fabric by Atlas: Upholstered in tough, UV-resistant polyester weave to withstand harsh conditions while maintaining its appearance.
- Generous Moulded Foam Padding: Thick cushioning on both the seat and backrest ensures superior comfort and support.
- Heavy-Duty Marine-Grade Nylon Frame: Built from strong, impact-resistant moulded nylon for durability and long-lasting performance in marine environments.
- Folding Capability: Easily folds down for compact storage, maximising space on your boat when not in use.
- Versatile Mounting: Compatible with all standard 7" swivels, Oceansouth Pedestals and Oceansouth Titan Removable Swivels for effortless installation on various boat setups.
- Available in a Wide Range of Colour Combinations: Choose from multiple stylish colour options to complement your boat's interior.





#### MA 703-31

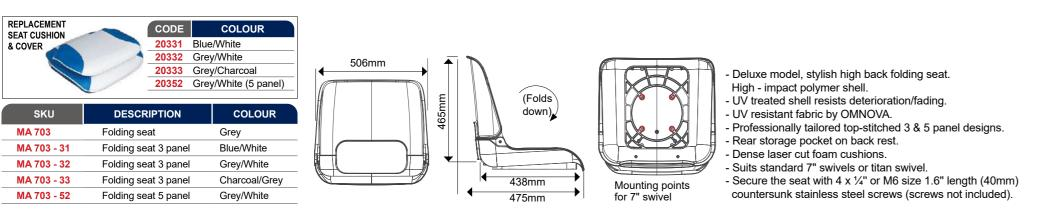
MA 704-32

MA 704-33

MA 703-52

Shell MA 703

#### **SKIPPER SEATS**







White MA 707-10 Beige MA 707-13

Blue/White MA 707-31 Grey/White MA 707-32

Black/Grey MA 707-42

Black MA 707-43

#### SKIPPER DELUXE SEATS



ATLAS NAUTI-LUX ATLAS" PREMIUM GRADE FAB 791 g/m² - 23.4 oz/yd² PREMIUM GRADE FABRIC

SKU	DESCRIPTION	COLOUR
MA 707-10	Skipper Deluxe- Folding Seat	White
MA 707-13	Skipper Deluxe- Folding Seat	Beige
MA 707-31	Skipper Deluxe- Folding Seat	Blue/White
MA 707-32	Skipper Deluxe- Folding Seat	Grey/White
MA 707-42	Skipper Deluxe- Folding Seat	Black/Grey
MA 707-43	Skipper Deluxe- Folding Seat	Black

The Oceansouth premium Skipper Deluxe Folding Boat Seat is designed for durability, comfort and practicality, making it an excellent choice for all boating and fishing adventures.

Constructed from highly durable marine-grade polymer, this seat is built to withstand harsh marine conditions while providing long-lasting support. The thick moulded foam padding on both the seat and backrest ensures superior cushioning, delivering all day comfort on the water.

Upholstered in premium NAUTI-LUX by Atlas marine-grade fabric, the seat is designed to endure sun, salt and spray, while the UV-treated polymer shell enhances durability.

The fold-down design allows for easy storage and space-saving convenience when not in use.

This seat is compatible with all Oceansouth pedestals, most other brand pedestals and standard 7" swivels.

With its combination of premium materials, supportive design, wide range of colours and functional versatility, the Oceansouth Skipper Deluxe Folding Boat Seat is a reliable and stylish addition to any boat, ensuring comfort and durability for every trip.

- Comfortable design.

- Upholstered in hard-wearing yet extremely comfortable NAUTI-LUX premium marine-grade fabric
- Thick moulded foam seat and back padding & foldable design.
- Compatible with all Oceansouth pedestals and 7" swivels.

- Multiple colours & combinations to choose from.





#### SIROCCO FOLDING SEATS

SKU	DESCRIPTION	COLOUR
MA 705	Sirocco - Shell Seat	Grey
MA 705 -10	Sirocco - Folding Seat	White
MA 705 -11	Sirocco - Folding Seat	Grey
MA 705 -31	Sirocco - Folding Seat	Blue/White
MA 705 -32	Sirocco - Folding Seat	Grey/White
MA 705 -33	Sirocco - Folding Seat	Grey/Charcoal
MA 705 -35	Sirocco - Folding Seat	Charcoal/Grey
MA 705 -36	Sirocco - Folding Seat	Grey/Blue

The Oceansouth sirocco folding seat is a standout in boat seat design, offering a perfect blend of style and comfort.

With its ergonomic construction, this seat elevates your boating experience by providing unparalleled comfort and a modern aesthetic.

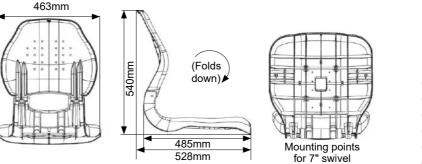
The generously cushioned, wider seat and contoured back work together to ensure long hours of comfortable seating, making it ideal for extended outings on the water.







Charcoal/Grey MA 705-35 Grey/Blue MA 705-36 Grey Shell MA 705



- Ergonomically moulded seat frame.
- UV resistant fabric by OMNOVA.
- Contoured dense foam core.
- Positive lock Fold down back.
- Top stitched paneled design.
- Suits standard 7" swivels or Titan Swivel.

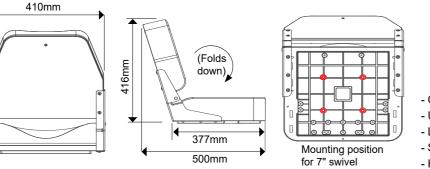






#### **DELUXE SEATS**

SKU	DESCRIPTION	COLOUR
MA 704 - 10	Deluxe – folding seat	White
MA 704 - 11	Deluxe – folding seat	Grey
MA 704 - 31	Deluxe – folding seat	Blue/White
MA 704 - 32	Deluxe – folding seat	Grey/White
MA 704 - 33	Deluxe – folding seat	Charcoal/Grey



- Comfortable thick moulded foam cushions.

- UV resistant fabric by OMNOVA.

Large aluminium powder coated hinges.Suits standard 7" swivels or Titan Swivel.

- Heavy duty moulded plastic inner frame.

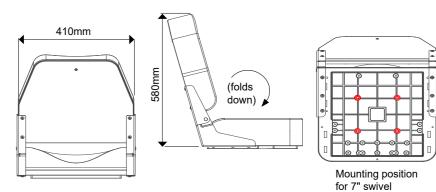


## **BOAT SEATS**



#### HIGH BACK DELUXE SEATS

SKU	DESCRIPTION	COLOUR
MA 706 - 10	High Back - Folding Seat	White
MA 706 - 12	High Back - Folding Seat	White/Grey
MA 706 - 31	High Back - Folding Seat	Blue/White
MA 706 - 32	High Back - Folding Seat	Grey/White
MA 706 - 35	High Back - Folding Seat	Charcoal/Grey
MA 706 - 36	High Back - Folding Seat	Grey/Blue



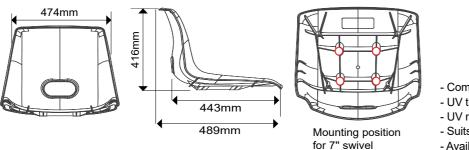
- Comfortable thick moulded foam cushions.
- UV resistant fabric by OMNOVA.
- Large aluminium powder coated hinges.
- Suits standard 7" swivels or titan swivel.
- Heavy duty moulded plastic inner frame.





#### C SEATS

SKU	DESCRIPTION	COLOUR
MA 701	C-Seat	Grey
MA 701 - 31	C-Seat	Blue/White
MA 701 - 32	C-Seat	Grey/White
MA 701 - 33	C-Seat	Grey/Charcoal



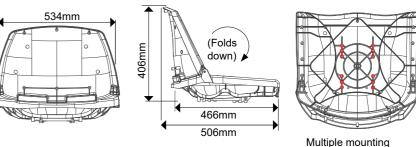
- Comfortable and durable.
- UV treated shell resists deterioration/fading.UV resistant fabric by OMNOVA.
- Suits standard 7" swivels or Titan Swivel.
- Available in shell only or 4 colour options.





#### FISHERMAN SEATS

SKU	DESCRIPTION	COLOUR
MA 702	Fisherman – folding seat	Grey
MA 702 - 15	Fisherman – folding seat	Camouflage
MA 702 - 21	Fisherman – folding seat	Blue/White
MA 702 - 22	Fisherman – folding seat	Grey/White
MA 702 - 23	Fisherman – folding seat	Grey/Charcoal



Multiple mounting points for 7" swivel

- Comfortable and durable.
- UV treated shell resists deterioration/fading.
- UV resistant fabric by OMNOVA.
- Suits standard 7" swivels or titan swivel.
- Available in shell only or 4 colour options.

### **SEAT COVERS**



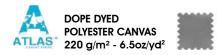
0019





**SMALL COVER - FOLDING SEAT** 

#### LARGE COVER



SKU	DESCRIPTION	SIZE
MA 780 - 1	Small Cover	L 460mm x W 510mm x H 480mm
MA 780 - 2	Large Cover	L 600mm x W 560mm x H 670mm

Easy to fit and an effective solution to protecting your seats from weathering and deterioration. Surround shock cord in hem for a tight fit around bench or pedestal mounted seats.

Large Cover (MA 780-2) suits: Helm, bucket and fixed back seat.

Small Cover (MA 780-1) suits: Small folding or pedestal seats. Fold away design, covers seat when folded down, secured in place with woven strap (supplied).



# **MARINE FURNITURE**





#### **ALUMINIUM DECK CHAIR**

COLOUR

Navy Blue

Pacific Blue

White

Grey

Beige

Burgundy

The Oceansouth Deck Chair Range offers a lightweight, compact, and durable seating solution for boating and outdoor enthusiasts. Designed for comfort and practicality, these chairs are perfect for use on boats, yachts, by the pool, on the balcony, or even when exploring the outdoors.

- Fully foldable chair for easy storage.

Height: 930mm	Sł
Width: 585mm	MF002E
	MF002
<ul> <li>Lightweight and compact design.</li> </ul>	MF0020
- Quick-drying fabric.	MF002F
<ul> <li>Made from anodised aluminium</li> <li>Moulded Rubber feet for stability.</li> </ul>	MF0028
modiada rabbor root for blability.	

SKU	COLOUR
MF002B	Navy Blue
MF002W	White
MF002G	Grey
MF002PB	Pacific Blue
MF002S	Beige
MF002R	Burgundy

(Navy B (White)W (Grey)G (Pacific PB (Beige)S (Burgundy)R Blue)

**HIGH BACK ALUMINIUM DECK CHAIR** 

Height: 1100mm Width: 585mm

- Lightweight and compact design.
- Quick-drying fabric.
- Made from anodised aluminium
- Moulded Rubber feet for stability.
- Fully foldable chair for easy storage.





SKU

MF001B

**MF001W** 

MF001G

MF001PB

**MF001S** 

**MF001R** 





#### **PREMIUM DECK CHAIR**

The Oceansouth Deck Chair Range offers a lightweight, compact, and durable seating solution for boating and outdoor enthusiasts. Designed for comfort and practicality, these chairs are perfect for use on boats, yachts, by the pool, on the balcony, or even when exploring the outdoors.

White)W	(Grey)G

LARGE MARINE DECK & DOCK CHAIR

Height: 800mm Width: 660mm

SKU	COLOUR
/F003W	White
/F003G	Grey
AF003S	Beige
/F003B	Navy Blue

#### Height: 860mm Width: 540mm

- Lightweight and compact design. - Quick-drying fabric. - Made from anodised aluminium - Moulded Rubber feet for stability. - Fully foldable chair for easy storage.

SKU	STYLE	COLOUR
MF004W	A	White
MF004G	A	Grey
MF005W	В	White
MF005G	В	Grey

- Lightweight and compact design.

- Quick-drying fabric.

- Made from anodised aluminium

- Moulded Rubber feet for stability.

- Fully foldable chair for easy storage.

#### 





#### FOLDING DECK TABLES

The Oceansouth Deck Table Range is designed for boating and outdoor enthusiasts who value durability, functionality and style.

With a lightweight and compact design, these tables provide a stable and practical surface for meals, drinks, or gear whether you're on a boat, yacht, by the pool, on the balcony, caravanning or exploring the outdoors.

The tabletop is constructed from marine ply with a melamine finish, offering a durable, weather-resistant, and easy-to-clean surface that withstands the demands of the marine environment.

The strong yet lightweight marine-grade aluminium frame ensures exceptional strength and longevity, making it a reliable choice for any setting.

For added stability and deck protection, the tables are fitted with moulded rubber feet, preventing movement and ensuring surfaces remain free from scratches or marks.

The fully foldable design allows for easy storage and transport, making it an ideal addition to boats, caravans and outdoor spaces where space is at a premium.

SKU	DESCRIPTION	
MF006-120/75	Folding Deck Table (120cm x 75cm)	
MF006-88/60	Folding Deck Table (88cm x 60cm)	
MF006-61	Folding Deck Table (Round 61cm)	

## **BOAT CUSHIONS**







#### **BOAT CUSHIONS**

SKU	LENGTH	WIDTH	COLOUR
MA 720-1	450mm	300mm	Grey or Blue
MA 720-3	450mm	370mm	Grey or Blue

#### FOLDABLE CUSHION RANGE

SKU	LENGTH	WIDTH	COLOUR
MA 720-2	1200mm	300mm	Grey or Blue
MA 720-4	1200mm	370mm	Grey or Blue
MA 720-5	1300mm	370mm	Grey or Blue
MA 720-6	1400mm	370mm	Grey or Blue
MA 720-7	1500mm	370mm	Grey or Blue
MA 720-8	1600mm	370mm	Grey or Blue
MA 720-10	450mm	420mm	Grey or Blue
MA 720-11	1600mm	420mm	Grey or Blue
MA 720-12	1700mm	420mm	Grey or Blue
MA 720-9	1800mm	370mm	Grey or Blue
MA 720-13	1800mm	420mm	Grey or Blue

COLOUR SKU REQUIRED WHEN ORDERING e.g MA /20-1B

Oceansouth hinged type boat cushions are constructed from Atlas marine grade fabrics suitable for the rigours of salt water and high exposure to the sun and UV rays. Resilient thick foam for ultimate comfort .

- Removable when not in use, marine grade (male / female studs).

- Dense 2-1/2" (65mm) thick foam.
- Heavy duty PVC mesh backing (allows water to drain). UVR 92 bonded polyester.
- Marine grade #5 derlin zippers.
- UV & weather resistant.
- Colour fastness to light grade 6-7.



## **BOAT CUSHIONS**



**BOAT CUSHIONS PVC WHITE** 

SKU	LENGTH	WIDTH
MA 720 - 1W	400mm	300mm
MA 720 - 3W	450mm	370mm

#### FOLDABLE CUSHION RANGE

SKU	LENGTH	WIDTH
MA 720 - 2W	1200mm	300mm
MA 720 - 4W	1200mm	370mm
MA 720 - 5W	1300mm	370mm
MA 720 - 6W	1400mm	370mm
MA 720 - 7W	1500mm	370mm
MA 720 - 8W	1600mm	370mm
MA 720 - 9W	450mm	420mm
MA 720 - 10W	1600mm	420mm
MA 720 - 11W	1700mm	420mm
MA 720 - 12W	1800mm	370mm
MA 720 - 13W	1800mm	420mm

Oceansouth hinged type boat cushions are constructed from Atlas marine grade fabrics suitable for the rigours of salt water and high exposure to the sun and UV rays. Resilient thick foam for ultimate comfort .

- Removable when not in use, marine grade (male / female studs).
- Dense 2-1/2" (65mm) thick foam.
- Heavy duty PVC fabric & mesh backing (allows water to drain).
- Marine grade #5 derlin zippers.
- UV & weather resistant.
- Colour fastness to light grade 6-7.

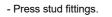




#### **BOAT BENCH CUSHIONS**



SKU	LENGTH	WIDTH	COLOUR
MA 700-1	600mm	300mm	Grey or Blue
MA 700-2	600mm	400mm	Grey or Blue
MA 700-3	1200mm	300mm	Grey or Blue
MA 700-4	1200mm	400mm	Grey or Blue
MA 700-5	1500mm	400mm	Grey or Blue



- Removable when not in use.
- Dense 50mm thick foam.
  UV resistant fabric by OMNOVA.





____ *



## **BOAT CUSHIONS**



#### **BOAT BENCH CUSHIONS WITH POCKETS**



SKU	LENGTH	WIDTH	COLOUR
MA 710-1	600mm	300mm	Grey or Blue
MA 710-2	600mm	400mm	Grey or Blue
MA 710-3	1200mm	300mm	Grey or Blue
MA 710-4	1200mm	400mm	Grey or Blue
MA 710-5	1500mm	400mm	Grey or Blue
COLOUR SKU R	EQUIRED WHEN ORDE	RING e.g MA 710-1B	

Safe storage pockets for keys/phone
Can/bottle holder
Press stud fittings.

- Removable when not in use.
- Dense 50mm thick foam.
  UV resistant fabric by OMNOVA.

## **BOAT DECK PILLOWS**





Introducing the boat deck pillow, a premium accessory designed to provide comfort and relax-ation during your outdoor adventures. This versatile pillow is specifically crafted to meet the unique needs of yacht own-ers, motorboat enthusiasts and outdoor enthusiasts alike.

In addition to its suitability for yachts, motor boats and sail-boats, the boat deck pillow is a versa-tile companion for various outdoor activities. Whether you're camping, picnicking, or simply enjoying a day at the beach, this pillow ensures your comfort and relaxation wherever you go. It's portability and lightweight design makes it easy to carry and use in any outdoor setting.

- Constructed with meticulous attention to detail.
- Combines exceptional quality, durability and functionality.
- Features a robust yet lightweight design, making it easy to carry and perfect for storage.
- Built to withstand the demanding marine environment.
- Resistant to UV rays, saltwater and general wear and tear.



ATLAS GOLDEN RANGE DOPE DYED POLYESTER CANVAS 400 g/m² - 11.8 oz/yd²



LENGTH	WIDTH
400mm	400mm
450mm	450mm
500mm	500mm
	400mm 450mm

*COLOUR SKU REQUIRED WHEN ORDERING e.g MA 730-1B

# **COOLER CUSHIONS**



#### **COOLER / ICE BOX CUSHIONS** NEW







#### **COOLER/ICE BOX CUSHIONS**

#### (Grey) G (Dark Grey) DG (White) W (Blue) B (Tan) T ĊA

### **YETI COOLER CUSHIONS**

- The interior of the cushions features a thick layer of high-density foam which provides excellent cushioning and insulation properties.
- The outer layer is made from a rugged, water-resistant OMNOVA fabric that can withstand outdoor conditions.
- Visually appealing with the choice of either white or grey fabric.
- Resistant to spills and splashes.
- Provide a comfortable and practical seating solution that combines functionality with style.

SKU	LENGTH	WIDTH
MA 740 38-24	380mm	240mm
MA 740 38-31	380mm	310mm
MA 740 45-34	450mm	340mm
MA 740 50-40	500mm	400mm
MA 740 58-40	580mm	400mm
MA 740 68-38	680mm	380mm
MA 740 73-38	730mm	380mm
MA 740 77-41	770mm	410mm
MA 740 90-43	900mm	430mm
MA 740 100-44	1000mm	440mm
MA 740 114-49	1140mm	490mm
MA 740 140-52	1400mm	520mm
MA 740 160-62	1600mm	620mm
*COLOUR SKU REQ	UIRED WHEN O	RDERING



Velcro strips located on the underside of the cushion.

SKU	YETI COOLER	
MA 740 Y6	Yeti 6G	
MA 740 Y24	Yeti 24	
MA 740 Y35	Yeti 35	
MA 740 Y45	Yeti 45	
MA 740 Y65	Yeti 65	
MA 740 Y75	Yeti 75	
MA 740 Y105	Yeti 105	
MA 740 Y110	Yeti 110	
MA 740 Y125	Yeti 125	
MA 740 Y160	Yeti 160	
MA 740 Y210	Yeti 210	
MA 740 Y210 COLOUR SKU REQU		



Secured to the cooler via Press Stud fittings



## **FISHING GEAR**



MA 102 - 1

Rod Holder

Single

(Pair)



#### **SMALL BAIT BOARD**

Oceansouth Bait Boards are reinforced with a unique rib core to provide a rigid and stable surface. Easily removed for cleaning and storage.

- Size 460mm x 375mm.
- Rod and rail mount feature adjustable thumbscrew
- ratchet which allows table to be fastened at the desired angle.
- Extremely strong polypropylene, tough against cuts and UV deterioration.
- 25mm Drain hole.

1	SKU	DESCRIPTION	
	MA 104-1	Small Bait Board - Rod Holder Mount	
	MA 104-2	Small Bait Board - Rail Mount (Suits Ø25mm Rails)	
	MA 104-3	Small Bait Board - Lock Fast Holder Mount	

#### LARGE BAIT BOARD

- Size 700mm x 420mm.
- Mounts are adjustable to suit various mounting widths.
- Extremely strong polypropylene, tough against cuts and UV deterioration.
   Two mounting legs for greater stability.

SKU	DESCRIPTION	145
MA 105-1	Large Bait Board - Rod Holder Mount	MA 102 - 2
MA 105-2	Large Bait Board - Rail Mount (Suits Ø25mm Rails)	Dual Rod Holder
MA 105-3	Large Bait Board - Lock Fast Holder Mount	(Pair)
MA 102-1	Single Rod Holder - Pair	
MA 102-2	Dual Rod Holder - Pair	Rod holders can be fitted to the sides of the bait boards.
		ALSO SOLD SEPARATELY





## **BAIT BOARDS**



#### **EXTRA LARGE BAIT BOARD**

- Size 850mm x 460mm.

- Mounting width 570mm.

Extremely strong polypropylene, tough against cuts and UV deterioration.
Two mounting legs with 'lock fast' fitting for superior stability.
25mm drain hole, sink & rod holders.

SKU	DESCRIPTION
/IA 109-1	Lock Fast Gunnel Mount
/IA 109-2	Rail Mount (Suits Ø25mm Rails)
/A 109-4	Stainless Steel Handle & Rod Holders









#### RECTANGLE 90° ROD HOLDER RECTANGLE 30° ROD HOLDER OVAL 30° ROD HOLDER

- Robust narrow head rod holders, UV stabilized polypropylene.

- Flush mount with bevelled edge, 90 degree angled shaft.
- Moulded rod gimbal in the shaft base.
- Slim line head is ideal for narrow gunwales.

- Robust narrow head rod holders, UV stabilized polypropylene.

- Flush mount with bevelled edge, 30 degree angled shaft .
- Moulded rod gimbal in the shaft base.
- Slim line head is ideal for narrow gunwales.

- Robust UV stabilized polypropylene

- rod holder with a large Oval shaped head.
- Flush mount with bevelled edge, 30 degree angled shaft.
- Moulded rod gimbal in the shaft base.

SKU	HEAD SIZE	SHAFT ID	LENGTH	COLOUR
21170	87mm x 58mm	43mm	230mm	Black
21171	87mm x 58mm	43mm	230mm	White

SKU	HEAD SIZE	SHAFT ID	LENGTH	COLOUR
21172	87mm x 63mm	43mm	240mm	Black
21173	87mm x 63mm	43mm	240mm	White

SKU	HEAD SIZE	SHAFT ID	LENGTH	COLOUR
21174	115mm x 90mm	43mm	240mm	Black
21175	115mm x 90mm	43mm	240mm	White



## **FISHING GEAR**





MA 101-1



#### QUICK LIFT ROD HOLDERS

#### **ROD RACKS - STAINLESS STEEL**

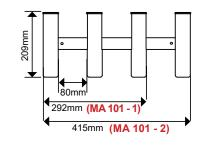
Tapered spacer for secure fit into 30° rod holder mount.
Adjustable thumbscrew ratchet allows rod holders to be set at desired angle.
Holders made from tough glass filled polymer.



SKU	DESCRIPTION	
MA 108 - 1	2 in 1 Rod holder mount	
MA 108 - 2	2 in 1 Rail mount to suit 25mm railing	
MA 107S	3 in 1 Starboard mount	
MA 107P	3 in 1 Port mount	

#### - Mirror finish 316 stainless steel.


- Solid construction no moving parts.
- Rounded top and bottom edges.
- Racks can be teamed together
- to multiply rod storage.
- Convenient side storage of rods.
- External rod holder diameter 42mm.
- Gimble pin rod stop.
- Internal polymer sleeve protects rod handles.



SKU	DESCRIPTION
MA 101-1	Rod Rack of 3
MA 101-2	Rod Rack of 4

## **FISHING GEAR**





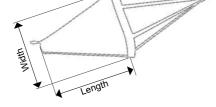
#### **SEA ANCHOR DROGUE**

Ideal for fishing, our Sea Anchor Drogue is constructed with tough PVC rip-stop fabric, reinforced nylon straps and continuous webbing for added strength

**GUNWALE STORAGE BIN** 

- Hangs over gunwale.Ideal to store small items, bait or tackle.
- Includes holder for cup or can.
- Will fit 40mm wide gunwale.

- Tough PVC rip-stop fabric.
- Opening reinforced with 50mm webbing.
  Reinforced construction woven polyester straps.
- Continuous webbing for added strength.
- Slows boat rate of drift.
- Ideal for fishing.



SKU	WIDTH	LENGTH	SUITS BOAT LENGTH
10071	600mm	530mm	15ft
10072	800mm	700mm	20ft
10073	1070mm	1100mm	25ft
10074	1350mm	1400mm	30ft



DESCRIPTION
Bait & Storage Bin
Bait,Storage Bin & Drink Holder
Bait,Storage Bin & Integrated Bait Board



# 20 70 mm mm 250 m mm 5 83 20 mm Ø 22 mm

# **BOARDING LADDERS & HANDRAILS**







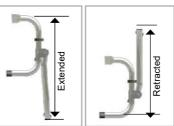
#### **SHORT BASE - BOARDING LADDERS**

- Step spacings 260mm. - Ladder width 300mm.

- 316 grade stainless steel fasteners and tube.
- High polish Ø25mm stainless steel.

SKU	STEPS	LENGTH EXTENDED	LENGTH RETRACTED
MA 031	2	485mm	420mm
MA 032	3	745mm	670mm

#### LONG BASE - BOARDING LADDERS



- Step spacings 260mm. Ladder width 300mm.
- 316 grade stainless steel fasteners and tube.
- High polish Ø25mm stainless steel.
- LENGTH EXTENDED LENGTH RETRACTED SKU STEPS MA 033 645mm 470mm 3 MA 034 4 895mm 670mm 1150mm MA 035 5 685mm



_____

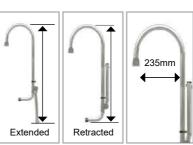


### LADDERS



#### **GUNWALE - BOARDING LADDERS**

- Step spacings 260mm. - Ladder width 300mm. - 316 grade stainless steel fasteners and tube. - High polish Ø25mm stainless steel.



SKU	STEPS	LENGTH EXTENDED	LENGTH RETRACTED
MA 036	3	920mm	710mm
MA 037	4	1180mm	710mm

#### **FOLD AWAY - ALUMINIUM LADDERS**

- Heavy duty anodised aluminium Ø25mm tubing.

- Rubber coated gunwale hooks with cushioned tips.
  Hooks and fend off feet fold flat for compact storage.
- Tough white moulded non-slip step.
   Reinforced plastic fend off feet.

SKU	STEPS	LENGTH	WIDTH
MA 011	3	850mm	355mm
MA 012	4	1100mm	355mm

200mm

## HANDRAILS





## Ø19mm HANDRAILS HEIGHT - 67mm



Ø25mm HANDRAILS HEIGHT - 70mm



F			<b>↑</b>
	Handrail length		Handrail
	Centre hole distance	<b>r</b>	height

<ul> <li>Stainless steel tub</li> </ul>	he


- Marine grade nylon base.
  Mounting hardware included.

SKU	CENTRE HOLE DISTANCE	HANDRAIL LENGTH
MA 019-09	305mm	229mm
MA 019-12	383mm	305mm
MA 019-18	532mm	457mm
MA 019-24	684mm	610mm

SKU	CENTRE HOLE DISTANCE	HANDRAIL LENGTH
MA 022-09	305mm	229mm
MA 022-12	383mm	305mm
MA 022-18	532mm	457mm
MA 022-24	684mm	610mm

SKU	CENTRE HOLE DISTANCE	HANDRAIL LENGTH
MA 025-09	325mm	229mm
MA 025-12	383mm	305mm
MA 025-18	532mm	457mm
MA 025-24	684mm	610mm
MA 025-30	809mm	762mm

# TRAILER GUIDE POLES & STONE GUARDS







- 40mm x 40mm fully galvanized square tube
- Ø63mm PVC white protective tube with a Ø3.9mm wall thickness
- Galvanised parts & components
- Can be easily assembled
- No drilling required for assembly
- Available for both rectangular and I-beam trailer frames and a selection of pole heights to choose from
- Included in the kit are the white PVC guide poles for both left and right sides, as well as the full frames, mounting brackets and fasteners

#### **Enhanced Visibility:**

Designed to simplify the maneuvering of your boat onto the trailer, feature highly visible white PVC upright tubes. These tubes act as a visual aid, facilitating the alignment and centering of your vessel during retrieval, ensuring a smooth and efficient process.

#### Versatile Sizing:

What sets our trailer guide poles apart is their versatility – available in multiple sizes to accommodate a range of boat dimensions and trailer configurations.

This adaptability ensures a customized solution for various vessels, making them an ideal choice for boaters of all experience levels.

#### Adaptable to Trailer Styles:

Our trailer guide poles offer you the choice of two types of mounting kits, suitable for either rectangular tube trailer frames or I-beam style trailer frames.

#### Easy Installation:

Installation is a breeze with our straightforward installation guide, allowing you to spend less time setting up and more time enjoying your boating adventures.

Please note: when trailering your boat on public roads, please ensure the Trailer Guide Poles are not extended out past the width of the trailer's wheel arch and/or the width of the boat (whichever is widest) and ensure the PVC tubes are removed from the mounting frame.

The trailer guide pole kit includes both left and right-hand side trailer guide poles and mounting assembly.



#### NEW **TRAILER GUIDE POLES**



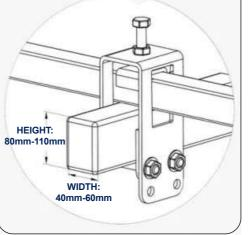


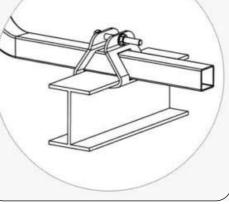
#### GUIDE POLES FOR **RECTANGULAR BEAM TRAILER**

Can fit beams up to: WIDTH: 40mm - 60mm HEIGHT: 80mm - 110mm



Can fit any I beam









Rectangular Beam Trailer

SKU	WIDTH
MA 310-1A	I Beams Trailer Guide Poles 560mm (22")
MA 310-2A	I-Beams Trailer Guide Poles 1000mm (40")
MA 310-3A	I-Beams Trailer Guide Poles 1520mm (60")
MA 310-4A	I-Beams Trailer Guide Poles 1875mm (75")
MA 310-1B	Rectangular-Beams Trailer Guide Poles 560mm (22")
MA 310-2B	Rectangular-Beams Trailer Guide Poles 1000mm (40")
MA 310-3B	Rectangular-Beams Trailer Guide Poles 1520mm (60")
MA 310-4B	Rectangular-Beams Trailer Guide Poles 1875mm (75")
MA 310-4B	Rectangular-Beams Trailer Guide Poles 1875mm (75")



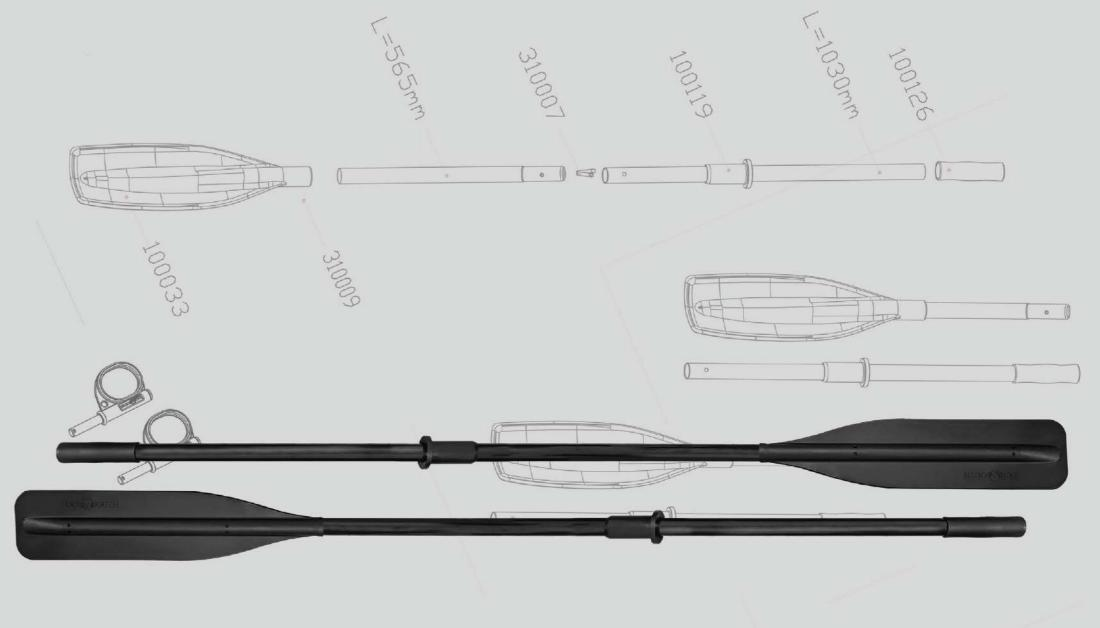


- Heavy duty PVC mesh with surround 10# marine grade zipper allows easy access to the hull while on the trailer. - Adjustable Ø25mm stainless steel framework will fit the majority of popular trailers.
- Secured with 8 x stainless steel U-bolts.
- Quality webbing straps.
- A quick hose down is all that's necessary to be ready for the next road trip.
- Can be easily assembled, No drilling required.
- Mounting kit assembly fits both rectangular and I-beam trailer frames.
- The standard mounting pack will accommodate a maximum Ø125mm trailer beam height and Ø80mm beam width.

SKU	WIDTH	HEIGHT
MA 300A-1	1520mm	900mm
MA 300A-2	1870mm	1000mm



# **HOOKS / PADDLES & OARS**



## **BOAT HOOKS**



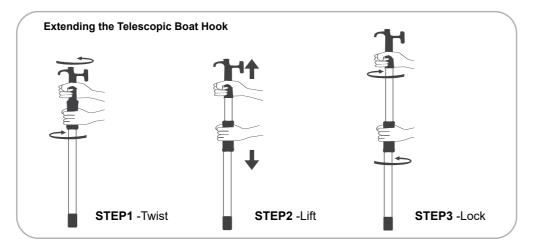




- Rubber hand grips.

- High strength polypropylene hook.'Fend-off flat top design.
- Double sided hook.

SKU	DESCRIPTION	LENGTH
MA 001	Boat hook head	NA
MA 002	Boat hook fixed	1450mm
MA 003	Boat hook fixed	1800mm
MA 004	Boat hook telescopic	1180-2040mm
MA 005	Boat hook telescopic small	600-1050mm









#### **HEAVY DUTY PADDLES**



- Anodised alloy shaft Ø35mm.
- Polypropylene blade.



#### **STANDARD PADDLE - With T- Handle**

#### - Anodised alloy shaft Ø25mm. Comfortable Palm Grip - Polypropylene blade. SKU LENGTH 1200mm PA 121

#### **TELESCOPIC PADDLES**




 Easy twist telescopic locking system.
 Hard anodised alloy shaft. - Polypropylene blade.

SKU	DESCRIPTION	LENGTH
PA 110	T-Handle Black	575mm - 1200mm (3 part extended)
PA 111	Palm-Grip Black	695mm - 1200mm (2 part extended)
PA 112	T-Handle Orange	575mm - 1075mm (3 part extended)

## **KAYAK PADDLES**



#### **ASYMMETRIC KAYAK PADDLE**



#### **KAYAK PADDLE - Split Shaft**





PA 100-2C

## **INFLATABLE DINGHY OARS**

#### SPLIT SHAFT OARS FOR INFLATABLE DINGHY







1160mm - 1650mm

- Sold as a pair






#### **ALUMINIUM OARS - 2 Piece**



SKU	DESCRIPTION
PA 300	Oars Aluminium 2 piece with stop 1.80m

Two piece design for convenient storage.
Ø35mm x 1.2mm aluminium tube.
Anodised shafts & UV polypropylene blades.
Grip handle & oar stops.
Supplied in pairs.

#### **ALUMINIUM OARS with OAR LOCKS - 2 Piece**





## ALUMINIUM OARS


#### **FLAT BLADE OARS with Oar Locks**





- 1			_
	SKU	LENGTH	
	PA 200-1A12	1650mm	
	PA 200-2A12	1850mm	
	PA 200-3A12	2000mm	
Ϊ	PA 200-4A12	2150mm	

#### **FLAT BLADE OARS with Oar Sleeves**





	SKU	LENGTH
	PA 200-1B	1650mm
	PA 200-2B	1850mm
	PA 200-3B	2000mm
)	PA 200-4B	2150mm

- Oceansouth 2-piece aluminium split shaft design oars allow for convenient, simple storage.

- Supplied in pairs including oar locks or oar sleeves.

- Made of heavy duty nylon & stainless steel fittings.

- The Ø35mm aluminium tube gives durability & strength.

- The blades and handles are made from UV polypropylene for the best lightweight strength.

## **HEAVY DUTY OARS**










### **Heavy Duty Blade**



Only Available in Australia







SKU	LENGTH	OPTIONS
PA 400-1	1.52m	Choose option <b>B</b> or <b>C</b>
PA 400-2	1.65m	Choose option <b>B</b> or <b>C</b>
PA 400-3	1.80m	Choose option <b>B</b> or <b>C</b>
PA 400-4	1.95m	Choose option <b>B</b> or <b>C</b>
PA 400-5	2.10m	Choose option <b>B</b> or <b>C</b>
PA 400-6	2.25m	Choose option <b>B</b> or <b>C</b>

- Sold as a pair.

- Rubberised hand grips and oar stops.
  Robust and durable Ø41mm aluminium powder coated shaft.
- Heavy duty UV polypropylene scull blades.



## **HEAVY DUTY OARS - 2 PIECE**



Our 2-piece aluminium oars allow for convenient, simple storage, without sacrificing durability.




in Australia

SKU	LENGTH	OPTIONS
PA 410-1	1.85m	Choose option A, B or C
PA 410-2	2.00m	Choose option A, B or C
PA 410-3	2.15m	Choose option A, B or C
PA 410-4	2.30m	Choose option A, B or C
PA 410-5	2.45m	Choose option A, B or C
PA 410-6	2.60m	Choose option A, B or C
PA 410-7	2.75m	Choose option A, B or C

- Two piece design for convenient storage.
- Sold as a pair.Rubberised hand grips and oar stops.
- Robust and durable.
- Ø41mm aluminium powder coated shaft.
- Heavy duty UV polypropylene scull blades.

## **OUTBOARD BACKING PLATE**







1.00
1

Oc
pro
1,5
of y
sch
PO

SKU	LENGTH
100133	Outboard backing plate - 8mm
100134	Outboard backing plate - 15mm

Our outboard backing plates are made from solid, UV resistant polypropylene and are available in both 8mm and 15mm thickness.

- Solid UV resistant polypropylene backing plates for outboard motor mounting. - Smooth rounded outer edge and tapered shape for a clean professional finish. - Available in two thickness: 8mm & 15mm.







### LARGE SIGNAL HORN

ceansouth's Acoustic Gas Horn uses ozone-friendly opellant. Powerful 130dB sound output, clearly audible up to 500m with even greater range over water. An important part your craft's safety gear. Also widely used by sporting clubs, hools and industry. OPULAR INDUSTRIAL USAGE

#### Features

- Construction safety signal. - Fire signal. - Rail Signal.

### **MINI SIGNAL HORN**

The Mini Signal Horn emits a powerful 130dB sound, making it the perfect companion for personal safety, outdoor activities and sporting events

#### Features

- Small enough to fit into your briefcase bag or backpack. - An essential item for night time workers, senior citizens,
- students or anyone concerned for their personal safety.

#### 10045

10046

### **TRUMPET SAFETY FOG-HORN**

- Manually operated: simply blow into the mouthpiece to produce a powerful safety blast up to 130dB.

- No fuel or batteries required: always ready for use in any situation.
- Great for sporting events: perfect for cheering,
- signalling and crowd control.
- Versatile safety alert: ideal as a personal safety device, alerting passers-by, other vessels, safety crews, evacuations and worksite personnel.
- Lightweight and compact: designed for portability and easy carrying with the included lanyard.
- High-visibility design: available in safety orange for maximum awareness.
- Available in two length sizes: choose the right fit for your needs

1	SKU	DESCRIPTION	LENGTH
	10045	Trumpet Safety Fog Horn - Small	120mm
	10046	Trumpet Safety Fog Horn - Large	175mm

SKU	DESCRIPTION	CAPACITY	SKU	DESCRIPTION	CAPACITY
10033	Horn and Can	380ml	10043	Horn and Can	380ml
10032	Spare Can	380ml	10042	Spare Can	380ml



















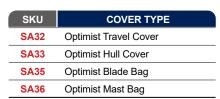








#### **OPTIMIST**





Optimist Blade Bag

#### LASER

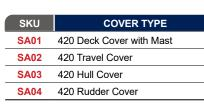








420





SKU	COVER TYPE
SA11	470 Deck Cover with Mast
SA12	470 Travel Cover
SA13	470 Hull Cover
SA14	470 Rudder Cover

COVER TYPE

SKU

SA42 Laser Travel Cover

SA44 Laser Rudder Cover

SA46 Laser Mast Cover

SA45 Laser Ruddler/Keel Bag

SA43 Laser Hull Cover





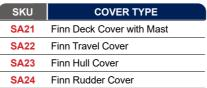


## **SAILING DINGHY COVERS**











**29ER** 

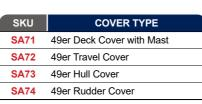
SKU	COVER TYPE
SA61	29er Deck Cover with Mast
SA62	29er Travel Cover
SA63	29er Hull Cover
SA64	29er Rudder Cover







**49ER** 





SKUCOVER TYPESA52Bic Travel CoverSA53Bic Hull CoverSA54Bic Rudder CoverSA55Bic Ruddler/Keel Bag

BIC









#### **RS AERO**

SKU	COVER TYPE
SA81	Rs Aero Deck Cover with Mast
SA82	Rs Aero Travel Cover
SA83	Rs Aero Hull Cover
SA84	Rs Aero Rudder Cover



SKU	COVER TYPE
SA101	Rs Quest Deck Cover with Mast
SA102	Rs Quest Travel Cover
SA103	Rs Quest Hull Cover
SA104	Rs Quest Rudder Cover

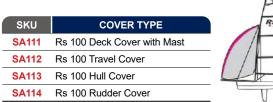
#### **RS QUEST**







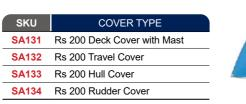








**RS 200** 



SKU





## SAILING DINGHY COVERS



TASAR

SKU	COVER TYPE
SA201	Tasar Deck Cover with Mast
SA202	Tasar Travel Cover
SA203	Tasar Hull Cover
SA204	Tasar Rudder Cover





PACER







**OK DINGHY** 



COVER TYPE SKU SA171 Cadet Deck Cover with Mast



CADET

SKU COVER TYPE SA231 OK Dinghy Deck Cover with Mast

COVER TYPE

SA151 Pacer Deck Cover with Mast

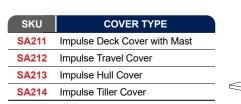
SKU







#### IMPULSE









MIRROR







#### MINNOW



S	S	h	
7	X	2	
6	-		
7		A	
-	_	ΞÐ	

#### **ETCHELLS**

SKU	COVER TYPE
SA281	Etchells Deck Cover with Mast
SA282	Etchells Travel Cover
SA283	Etchells Hull Cover
SA284	Etchells Rudder Cover







## SAILING DINGHY COVERS





**J70** 

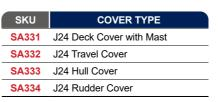
YNGLING

SKU	COVER TYPE	
SA271	Yngling Deck Cover with Mast	-
SA272	Yngling Travel Cover	- /
SA273	Yngling Hull Cover	1
SA274	Yngling Tiller Cover	7

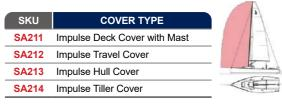




**J24** 

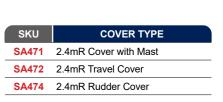








#### 2.4mR







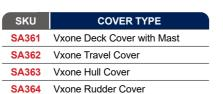




#### FLYING DUTCHMAN

SKU	COVER TYPE	
SA461	Flying Dutchman Deck Cover with Mast	
SA462	Flying Dutchman Travel Cover	4
SA463	Flying Dutchman Hull Cover	<u></u>
SA464	Flying Dutchman Rudder Cover	0





#### VXONE





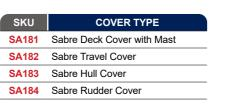


WETA





SABRE









## SAILING DINGHY COVERS





505

**RS FEVA** 

SKU	COVER TYPE
A121	RS Feva Deck Cover with Mast
A122	RS Feva Travel Cover
A123	RS Feva Hull Cover
A124	RS Feva Rudder Cover



SKU	COVER TYPE		
SA191	505 Deck Cover with Mast		
SA192	505 Travel Cover		
SA193	505 Hull Cover		
SA194	505 Rudder Cover		

COVER TYPE

SKU





EUROPE

KU	COVER TYPE
<b>A241</b>	Europe Deck Cover with Mast
<b>A242</b>	Europe Travel Cover
<b>A243</b>	Europe Hull Cover
<b>\244</b>	Europe Rudder Cover





LASER BAHIA







# **SAILING YACHT COVERS**

### **CUSTOM FLUSH HATCH COVERS**

#### FOR LEWMAR FLUSH HATCH RANGE

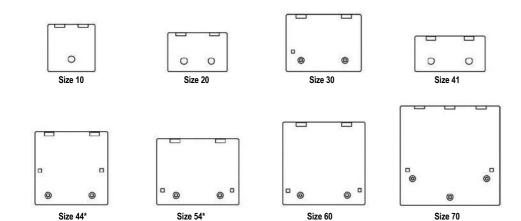










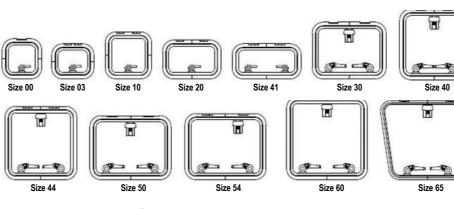


SKU	SIZES	WIDTH	LENGTH
MA 410-10	10	330mm	330mm
MA 410-20	20	417mm	272mm
MA 410-30	30	527mm	397mm
MA 410-41	41	491mm	246mm
MA 410-44	44	512mm	512mm
MA 410-54	54	577mm	462mm
MA 410-60	60	577mm	577mm
MA 410-70	70	697mm	697mm



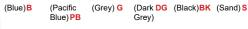
## **CUSTOM LOW-MED PROFILE HATCH COVERS**

#### FOR LEWMAR LOW & MEDIUM PROFILE HATCH RANGE











D HALF ROUND

SKU	S	IZE	WIDTH	LENGTH
MA 411-00	00	LOW	281mm	281mm
MA 411-03	03	LOW	301mm	246mm
MA 411-10	10	LOW	330mm	330mm
MA 411-20	20	LOW	417mm	272mm
MA 411-30	30	LOW	527mm	397mm
MA 411-30	30	MED	528mm	398mm
MA 411-40	40	LOW	491mm	491mm
MA 411-40	40	MED	492mm	492mm
MA 411-41	41	LOW	491mm	246mm
MA 411-44	44	LOW	512mm	512mm
WIA 411-44	44	MED	513mm	513mm
MA 411-50	50	LOW	577mm	447mm
WIA 411-50	50	MED	578mm	448mm
MA 411-54	54	LOW	577mm	462mm
MA 411-54	54	MED	578mm	463mm
MA 411-60	60 —	LOW	577mm	577mm
IVIA 411-00	60	MED	578mm	578mm
MA 411-70	70	MED	698mm	698mm
MA 411-77	77	MED	770mm	770mm
COLOUR SKU REQUIRED WHEN ORDERING e.g MA 411-00B				

#### TRAPEZOID HATCH COVER

SKU	SIZE	W MAX	W MIN	LENGTH
MA 412-65	65	675mm	560mm	560mm
MA 412-20		620mm	520mm	660mm
MA 412-30		700mm	560mm	580mm

COLOUR SKU REQUIRED WHEN ORDERING

#### D HALF HATCH COVER

SKU	SIZE	WIDTH	LENGTH
MA 413-51	51	588mm	448mm
MA 413-64	64	600mm	500mm

#### COLOUR SKU REQUIRED WHEN ORDERING

ROUND HATCH COVER

290mm		
490mm		
588mm		

COLOUR SKU REQUIRED WHEN ORDERING e.g MA 414-10B

## **CUSTOM HIGH PROFILE HATCH COVERS**

#### FOR LEWMAR HIGH PROFILE OCEAN RANGE HATCHES

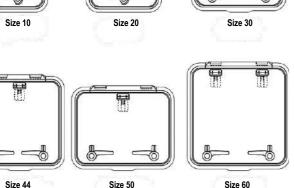


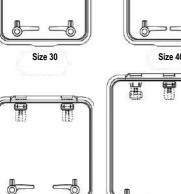












Size 70

SKU	SIZE	WIDTH	LENGTH	
MA 415-10	10	324mm	324mm	
MA 415-20	20	411mm	266mm	
MA 415-30	30	521mm	391mm	
MA 415-40	40	485mm	485mm	
MA 415-44	44	509mm	509mm	
MA 415-50	50	574mm	444mm	
MA 415-60	60	574mm	574mm	
MA 415-70	70	694mm	694mm	
COLOUR SKU REQUIRED WHEN ORDERING e.g MA 415-10B				



## UNIVERSAL HATCH COVERS



ATLAS GOLDEN RANGE DOPE DYED POLYESTER CANVAS 400 g/m² - 11.8 oz/yd²

1-4 ATLAS



Oceansouth's unique design allows the hatch cover to stay in place when the hatch is opened and remain firmly secured around the hatch when closed.

The hatch covers are manufactured with 100% dope dyed polyester ATLAS canvas fabric to ensure excellent protection and to extend the life of your hatch.

- Surround drawstring, sure - lock toggle.

- Breathable marine canvas reduces condensation build-up and provides excellent UV protection.

- Available for 5 hatch styles, multiple sizes.

CODE	LENGTH	WIDTH	SQUARE
MA 400 - 1	280mm	280mm	
MA 400 - 2	330mm	330mm	
MA 400 - 3	450mm	450mm	
MA 400 - 4	500mm	500mm	Length
MA 400 - 5	580mm	580mm	
MA 400 - 6	700mm	700mm	
MA 400 - 7	770mm	770mm	Width
MA 400 - 8	860mm	860mm	

CODE	LENGTH	WIDTH	RECTANGLE
MA 400 - 9	260mm	400mm	
MA 400 - 10	400mm	520mm	
MA 400 - 11	450mm	580mm	Length
			Width

CODE	LENGTH	WIDTH	TRAPEZOID
MA 400 - 12	580mm	620-520mm	← →
MA 400 - 13	660mm	700-560mm	Length

CODE	LENGTH	WIDTH	D HALF ROUND
MA 400 - 14	450mm	580mm	Width
MA 400 - 15	500mm	600mm	Length

DIAMETER	ROUND
Ø300mm	
Ø500mm	
Ø600mm	
	Ø300mm Ø500mm

Width

## WINCH COVERS

ANDERSON HARKEN			LEWMAR		
WINCH TYPE	SIZE	WINCH TYPE	SIZE	WINCH TYPE	SIZE
28 Electric ST Compact	3	B32.2C 2 Speed	1	24 Two Speed	1
28 Standard	1	B32.2STC 2 Speed	3	30 ST Ocean Two Speed	3
28 Standard ST	3	B40.2C 2 Speed	2	30 Two Speed	1
40 Electic ST Compact	4	B40.2STC 2 Speed	4	40 Electric ST	5
40 Standard	2	B40.2STEC Electric	6	40 ST Ocean Two Speed	4
40 Standard ST	4	B44.2STC 2 Speed	5	40 STOR Racing	4
46 Electric ST	7	B44.2STEC Electric	6	40 Two Speed	2
46 Electric ST Compact	6	B45.2STR Racing 2 Speed	5	44 Electric ST	6
46 Hydraulic ST	6	B46.2STC 2 Speed	6	44 Hyraulic ST	6
46 ST Stainless Steel	6	B46.2STEC Electric	7	44 ST Ocean Two Speed	5
46 Standard	2	B48.2STC 2 Speed	7	44 STOR Racing	5
46 Standard ST	6	B48.2STEC Electric	8	44 STOR Racing - High Speed	6
52 Electric ST	8	B48.2STR Racing 2/3 Speed	7	48 Electric ST	7
52 Electric ST Compact	8	B53.2ST 2 Speed	9	48 Hydraulic ST	7
52 Hydraulic ST	8	B53.2STC 2/3 Speed	8	48 ST Ocean Two Speed	6
52 ST Stainless Steel	7	B53.2STE Electric	9	48 STOR Racing	6
52 Standard ST	7	B53.2STH Hydraulic	9	48 STOR Racing - High Speed	7
58 Electric STE	9	B53.2STR Racing 2 Speed	8	50 Electric ST	9
58 Electric STE Compact D	9	B56.2ST 2 Speed	9	50 Hydraulic ST	9
58 Electric STE Compact U	9	B56.2STE Electric	10	50 ST Ocean Two Speed	8
58 Hydraulic STH	9	B56.2STH Hyraulic	10	50 STOR Racing	8
58 ST Stainless Steel	9	B56.3ST 3 Speed	9	54 Electric ST	9
58 Standard ST	9			54 Hydraulic ST	9
62 Electric STE	9			54 ST Ocean Two Speed	8
62 Electric STE Compact D	9			54 STOR Racing	8
62 Electric STE Compact U	9			58 Electric ST	10
62 Hydraulic STH	9			58 Hydraulic ST	10
62 ST Stainless Steel	9			58 ST Two Speed	9
62 Standard ST	9			58 STOR Racing	9
		1		62 STOR Racing	9
				64 Electric ST	10
				64 Hydraulic ST	10
				1	_





- Simple design allows for quick fitting on/off.

- 25mm elasticised waist hem secures cover firmly around winch.

HEIGHT

130mm

145mm

160mm

180mm

200mm

215mm

230mm

250mm

280mm

315mm

- Double thickness stitched hem sits neatly around winch base.

- Excellent UV and weather protection.

SIZE

1

2

3

4

5

6

7

8

9

10

COLOUR SKU REQUIRED WHEN ORDERING e.g MA 401-1B

SKU

MA 401 - 1

MA 401 - 3

MA 401 - 4

MA 401 - 5

MA 401 - 6

MA 401 - 7

MA 401 - 8

MA 401 - 9

MA 401 - 10

64 ST Two Speed

MA 401 - 2

- Available in grey and blue colours.





DOPE DYED POLYESTER CANVAS ATLAS 400 g/m² - 11.8 oz/yd²

1	1.0 02/yu	(Dide)	(Oley)
	BASE Ø	STAND	ARD
	130mm	<b></b>	-
	140mm	Height	
		Base Ø	<b>*</b>
	145mm		

150mm

170mm

190mm

200mm

205mm

270mm

290mm

	Height
_	_ <b>↓</b>
	Base Ø



OCEADSOUTH



#### NEW **HATCH MOSQUITO NETS**



				SUCT.
		here!	1×	
r		A A A A A A A A A A A A A A A A A A A		
	Collector Collector			-

SKU	DESCRIPTION	WIDTH	LENGTH
MA 416-1G	Hatch Mosquito Net	360mm (14")	360mm (14")
MA 416-2G	Hatch Mosquito Net	430mm (17")	300mm (12")
MA 416-3G	Hatch Mosquito Net	530mm (21")	530mm (21")
MA 416-4G	Hatch Mosquito Net	620mm (24")	620mm (24")
MA 416-5G	Hatch Mosquito Net	720mm (28")	720mm (28")



Companionway Mosquito Net

- Effectively keeps mosquitoes, insects and other pests out while allowing

- Fresh air to circulate through your yacht hatch.
  Made from high-quality, lightweight mesh that is resistant to tearing and ensures long-lasting performance.
  Features a lead-lined hem for a secure fit around the hatch cover, ensuring hassle-free setup and removal.
- Easily folds into the included storage bag for convenient onboard use.

### **COCKPIT TABLE COVERS**





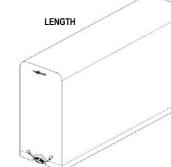







- The inclusion of a shock cord in the hem guarantees a secure and snug fit, preventing the cover from slipping or shifting during adverse weather conditions.

- The breathable marine canvas used in these covers not only defends against UV exposure but also minimizes condensation buildup, maintaining a dry and comfortable environment in your boat's cockpit.
- Designed to uphold the integrity and aesthetics of your cockpit table, these covers are a reliable solution for ensuring a pristine and well-protected boat interior.



SKU	LENGTH	WIDTH	HEIGHT
MA 405 - 1	950mm	300mm	650mm
MA 405 - 2	1050mm	400mm	650mm
MA 405 - 3	1200mm	350mm	650mm
MA 405 - 4	1250mm	450mm	700mm
MA 405 - 5	1350mm	500mm	700mm
MA 405 - 6	1450mm	550mm	700mm
MA 405 - 7	1550mm	550mm	700mm
OLOUR SKU REQU	IRED WHEN ORDERING e.g N	IA 405-1B	



- These covers are designed to keep your steering wheel looking and performing like new, ensuring that you can navigate your yacht with ease and confidence on every voyage.



## WHEEL COVERS



- The Oceansouth yacht ateering wheel covers are the ultimate protection for your boat's steering wheel.

- Provide excellent protection against the elements, keeping your steering wheel safe from UV damage and environmental wear and tear.

- The combination of velcro and zipper fastening ensures a snug and secure fit, preventing the cover from slipping or coming loose during harsh weather conditions.

- The breathable marine canvas used in these covers not only safeguards against UV rays but also reduces condensation build-up, maintaining a dry and comfortable environment in your boat's cockpit.

SKU	DIAMETER	
MA 403 - 1	Ø610mm (24")	
MA 403 - 2	Ø812mm (32")	
MA 403 - 3	Ø915mm (36")	
MA 403 - 4	Ø1015mm (39")	
MA 403 - 5	Ø1115mm (43")	
MA 403 - 6	Ø1215mm (48")	
MA 403 - 7	Ø1315mm (51")	
MA 403 - 8	Ø1415mm (55")	
MA 403 - 9	Ø1515mm (59")	
MA 403 - 10	Ø1615mm (62")	
MA 403 - 11	Ø1715mm (67")	

## SAILBOAT AWNING

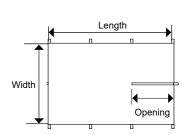




Oceansouth Sailboat Awnings are designed to fit a variety of sailboats. Manufactured with ATLAS 280g/m2 polyester canvas that has a colour fastness to light, grade 6-7 to provide durable, secure protection from the sun.

Easily installed across boom.
Velcro & buckled rear central opening to allow for topping lift.
Secured with tie downs to mast, back stay and rails.

- Tie downs included.



DOPE DYED POLYESTER CANVAS 280 g/m² - 8.2oz/yd²

-
fil in

SKU	WIDTH	LENGTH	OPENING
MA 402 - 1	2500mm	2400m	850mm
MA 402 - 2	3000mm	3200m	1200mm
MA 402 - 3	3600mm	4200m	1200mm

#### **OCEANSOUTH AUSTRALIA**

1-3 Urban Street, Braeside, Victoria 3195, Tel: +61 3 9580 0015 Fax: +61 3 9580 7844 sales@oceansouth.com.au

#### OCEANSOUTH NEW ZEALAND LTD

60 Hillside Road, Wairau Valley, Auckland 0627, Tel: +64 9 5513054 Fax: +64 9 5513053 sales@oceansouth.co.nz

#### **OCEANSOUTH USA INC**

3081 W McNab Road Pompano Beach, Florida 33069 Tel: +1 954 575 8444 Fax: +1 954 575 8899 sales@oceansouth.us

#### OCEANSOUTH EUROPE GmbH

Zeppelinstraße 9 28844 Weyhe, Germany Tel: +49-(0)4404-20 900 30 sales@oceansouth.de

#### OCEANSOUTH JIANGSU CO. LTD.

Creative Industrial Park, Taixing, Jiangsu China

#### OCEANSOUTH CHINA CO. LTD.

938 Nanfeng Road, Fengcheng, Fengxian, Shanghai 201411 Tel: +86 21 5752 2291 Fax: +86 21 5752 1753 info@oceansouth.com



